

# MAKE YOUR WAY



KA 42 TC 009/8

BRAVE. ACTIVE. Auresome

## MAKE YOUR STORY

Sometimes, doing what your heart tells you to do can be challenging. But with the all-new Toyota Urban Cruiser Taisor by your side, you can make your way to do things that you love the most. KA 42 TC 009/8



It's one thing to follow your instincts and quite another to do it with panache. The Toyota Urban Cruiser Taisor gives you the confidence to listen to yourself and go the distance in style. With features like the premium front grille, sporty alloys and scintillating LED headlamps, you can.

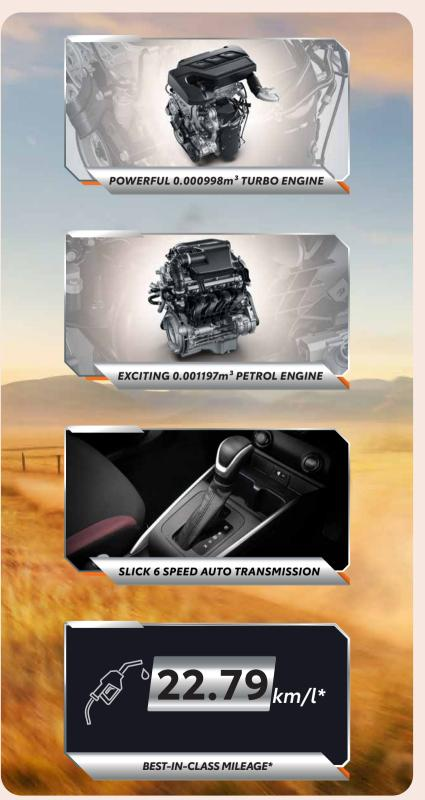








Never run out of power when you are chasing your inner voice. The Toyota Urban Cruiser Taisor comes with exciting performance that lets you go the extra mile on the road to self discovery. All thanks to a high-revving 0.000998m<sup>3</sup> (998cc) Turbo engine and quick shifting 6 speed Auto Transmission.



\*Fuel Efficiency as Certified by Test Agency under Rule 115 of CMVR, 1989 under standard Test Conditions, Actual Mileage on Road may vary.





Unleash yourself with the advanced tech in the Toyota Urban Cruiser Taisor. Get the freedom to be you and live on your own terms, hassle-free. Connected features on your smartphone and smartwatch lets you do just that.









Discover interiors that are in tune with your getaways. The comforting Toyota Urban Cruiser Taisor cabin is refreshing and adds a spring to every step that you take. Be it the 60:40 split rear seat or the steering mounted controls, you have enough command over your realm to make it your own.

















No matter what the journey, your safety is paramount. That's why we have equipped the Toyota Urban Cruiser Taisor with advanced safety features. Replete with airbags, electronic stability program and the like, it safeguards you on your explorations.











Deck-up your Toyota Urban Cruiser Taisor for unique adventures that you love with a vast array of specialised accessories. Make your mark wherever you go and experience your getaways like never-before.


### **EXTERIOR ACCESSORIES**







### **EXTERIOR ACCESSORIES**







### **INTERIOR ACCESSORIES**







## MAKE YOUR CHOICE

VARIANTS         E         E, S & S +         G, V           DIMENSIONS         399.5	FUEL TYPE	ECNG				DET	POL		
DMMINONS         3995           Wath (cm)         3995           Wath (cm)         176.5           Whendbase (cm)         252.0           Seating Capacity         398           Seating Capacity         4.9           Multaring radius (m)         4.9           EXGNES TRANSMISSION & CHASSIS         124. K-Series Dual. Jec. Dual. VT         1.04. K-Series Turbo           Type         1.24. K-Series Dual. Jec. Dual. VT         1.04. K-Series Turbo           Sign (Capacity         0.00197m' (1972c)         0.00197m' (1972c)         0.00197m' (1972c)           Max Forue (Nm@r/min)         1.32. K-Series Dual. Jec. Dual. VT         1.04. K-Series Turbo         0.00099m' (1982c)           Max Forue (Nm@r/min)         1.32. K-Series Dual. Jec. Dual. Jec. Dual. VT         1.04. K-Series Turbo         0.00099m' (1972c)           Max Forue (Nm@r/min)         1.32. K-Series Dual. Jec. Dual. Jec. Dual. VT         1.04. K-Series Turbo         0.00099m' (1972c)           Sister (Stop Unit (Stop 1.26 (Cana))					E 6 9 6+	PEI	ROL	C 14	
Length (m)IWath (m)IHaight (m)IHaight (madaen) (cm)IDest Space (1)IBott Space (1)IBott Space (1)IBott Space (1)IDest Space (1) <t< td=""><td></td><td>E</td><td></td><td></td><td>E, 5 &amp; 5+</td><td></td><td></td><td>G,V</td></t<>		E			E, 5 & 5+			G,V	
Wath (om)         Image:					200.5				
Height (unadam) (cm)         ISS0         ISS0           Boot Space (.)         252.0         208           Boot Space (.)         308         308           Sating Capacity         308         500           Min. turing adular (m)         4.9         4.9           Min. turing adular (m)         0.001197 m(1976:0)         0.001197 m(1976:0)         0.001197 m(1976:0)           Singline Capacity         0.001197 m(1976:0)         66 WK89.73 PS)(80 0.07 m(37)         73.6 kW(100.06PS)(99)(6 s <sup>-1</sup> Max Forwer         "66 WK89.73 PS)(80 0.07 m(37)         11387.33 s <sup>-1</sup> /5 s <sup>-1</sup> 73.6 kW(100.06PS)(99)(5 s <sup>-1</sup> Call Enk Capacity (m <sup>2</sup> )         Petroito.0.0737 (72) (T         0.037m (37)         0.037m (37)           Fuel Efficiency         28.5 (W12 27 Sin/L) SM1/L SM1 2.7 km/L         64 WK89.7 (SN1, W12 27 Sin/L) SM1/L SM1 2.7 km/L         64 WK89.7 (SN1, W12 27 Sin/L) SM1/L SM1 2.7 km/L           Foret Efficiency         28.5 (W12 27 Sin/L) SM1/L SM1 2.7 km/L         64 WK89.7 (SN1, W12 2.7 km/L) SM1/SM1 V         SM1/S Sin/L SM1/L SM1 2.7 km/L           Foret Efficiency         28.5 (W12 2.7 km/L) SM1/L SM1 2.7 km/L         64 WK12 Sin/L SM1/L SM1 2.7 km/L           Foret Banks									
Wheelbase (cm)         U         322.0           Seating Capacity									
Sect Speet (1)         308           Secting Capacity         4.9           HIGH LTAALSHISSION & CHASSIS         4.9           Secting Capacity         0.001197m (1197c.)         0.001197m (1197c.)         0.0001997m (1197c.)           Secting Capacity         0.001197m (1197c.)         0.001197m (1197c.)         0.0001997m (1197c.)         0.0001197m (1197c.)         0.0001997m (1197c.)           Max Power         56 (1001 5 (Perrof) 97 MW(77.595)         66 (W(189.73 PS)(9100 s^-1)         73.6 (W(100.06PS)(991.6 s^-1)           Max Fower         0.0057m (270)         0.037m (270)         0.037m (270)         0.037m (270)           Fuel Efficiency         28.5 Im/t gg (March)         54MT2.2.79 km/t / SMT2.171 km/t         64.198 d8 km/t / SMT2.131 km/t           Ide State Stop         —         -         -         -         -           Regenerative Braining         —         - <td< td=""><td></td><td></td><td></td><td></td><td></td><td></td><td></td><td></td></td<>									
Seating Capacity         94 Seater           Hin Lurning radius (m)         4.9           ENGINE, TRANSPILSION & CHASSIS         1.2.1. K. Series Dual Jet, Dual VT         1.0.1. K. Series Turbo           Engine Capacity         0.00197m (1197cc)         0.00197m (1197cc)         0.000998m (1996cc)           Max Power         9'000 s* (Derton) 9'100									
Min. turning radius (m)         4.9           EVENINE, TRANSVISSION & CANASSIS         12.4. K Series Dual AL, Dual VVT         10.8. K Series Turbo           Engine Capacity         0.001797 (1197cc)         0.000998m <sup>2</sup> (198cc)         0.000998m <sup>2</sup> (198cc)           Max Power         90100 s <sup>-1</sup> (197cc)         0.001997m <sup>2</sup> (1197cc)         73.6 kW(100.06P5)(091.6 s <sup>+1</sup> Max Foruse (Nm@y/min)         9136973.33 s <sup>-1</sup> (Vertor)         1136973.33 s <sup>-1</sup> 147.6@33.33 s <sup>-1</sup> /5 s <sup>-1</sup> Max Torque (Nm@y/min)         9136973.33 s <sup>-1</sup> (Vertor)         0.031m <sup>2</sup> (137)         0.037m <sup>2</sup> (27)           Fuel Efficiency         28.8 1 km/kg         64.W122.79 km/J SPI: 2.17 km/t         64.119 86 km/l / SPI: 2.13 km/l           Heat Stop          -         -         -         -           Fuel Efficiency         28.8 1 km/kg         SMT 22.79 km/J SPI: 2.17 km/t         SPI / 6AT           Rear Backs         -         -         -         -           Fortis Supervision         SMT         SMT / 6AT         SMT / 6AT         SMT / 6AT           Fortis Supervision         -         -         -         -         -           Fortis Supervision         1055 - 1060         965 - 970 (MT), 975 (AMT)         1015 - 1030 (V1T), 1055 - 1060 (AT)           Fortis Supervision <td></td> <td></td> <td></td> <td></td> <td></td> <td></td> <td></td> <td></td>									
ENGLEX.PLANSMISSION & CHASSIS           Type         1.2.L.K.Series Dual Jet, Dual VI,         1.0.L.K.Series Turbo           Digine Capacity         0.001197mr (1197cc)         0.001197mr (1197cc)         0.000198mr (197cc)           Max Power         0.001197mr (1197cc)         0.001197mr (1197cc)         0.000198mr (1197cc)           Max Forue (Nm@r/min)         95.59 / XVI7.7595 g (000 s* (CrKo)         138/7.33 s* ( <sup>1</sup> 147.6933.33 s* ( <sup>-</sup> .75 s*)           Fuel Tank Capacity (m <sup>2</sup> )         0.0057m (27)         0.037mr (27)         0.037mr (27)           Fuel Tank Capacity (m <sup>2</sup> )         0.058mr (25) (Water Equivalent)         0.037mr (27)         0.037mr (27)           Fuel Start Stop         -         -         -         -         -           Generative Brakes         Drum         SMT 122.79 km/L / SMT 21.71 km/L         6A119.86 km/L / SMT 21.71 km/L         6A1170 KMT 21.71 km/L         6A1170 KMT 21.71 km/L         6A1170 KMT 21.71 km/L         6A1170 km/L / SMT 21.71 km/L         6A1170 km/L / SMT 21.71 km/L         6A110 km/L / SMT 21.71 km/L         6A110 km/L / SMT 21.71 km/L         6A110 km/L / SMT 21.71 km/L         7A1170 km 21.71 km/L         7A1110 km/L / SMT 21.71 km/L         7A110 km/L / SMT 21.71 km/L         7A110 km/L / SMT 21.71 km/L <td></td> <td></td> <td></td> <td></td> <td></td> <td></td> <td></td> <td></td>									
Type         12.4 K-Series Dual Let, Dual VVT         12.4 K-Series Dual Let, Dual VVT         10.105998m <sup>-1</sup> (1997c.)           Engine Capacity         0.001979m <sup>-1</sup> (1197c.)         0.000998m <sup>-1</sup> (1997c.)         0.000998m <sup>-1</sup> (1997c.)           Max Power         0.001979 <sup>-1</sup> (1197c.)         0.00197 <sup>-1</sup> (1197c.)         0.000998m <sup>-1</sup> (1997c.)           Max Forupe (Nm@/min)         113@73.33 s <sup>-1</sup> (Perrol)         64 W(89.73 S) S <sup>-1</sup> (SW)         73.6 kW(100.06P.S) (90.6 s <sup>-1</sup> Fuel Tank Capacity (m <sup>-1</sup> )         Peter 0.037 <sup>-1</sup> (S <sup>-1</sup> )           Fuel Tank Capacity (m <sup>-1</sup> )         Peter 0.037 <sup>-1</sup> (S <sup>-1</sup> )         SMT 2.79 km/ J ST 2.17 lm/ I         6AT19.86 km// SMT 2.13 km/ I         105           Fuel Staf Stop          -         -         -         -           Edit Efficiency         2.85 lm/lg         SMT 2.79 km/ J ST 2.17 lm/ I         6AT19.86 km// SMT 2.13 km/ I         105           Fuel Tank Staff          -         -         -         -         -           Tons Staff         SMT 6AT         SMT 6AT         SMT 6AT         SMT 6AT         SMT 6AT           Fuel Tank Staff          -         -         -         -         -           Tons Staff         10155 - 105 km/					4.9				
Engine Capacity         0.00197m*(1197cc)         0.00197m*(1197cc)         0.000998m*(998cc)           Max Power         "66.4W(89.73 Ps) @100 s*(Pcrot) S*KW(75.8S) @100 s*(CKG)"         66.4W(89.73 Ps)@100 s*         73.6.4W(100.06P5)@91.6 s*           Max Torque (Mm@/rmin)         "1980 s*07.55.4W(75.8S) @100 s*(CKG)"         66.4W(89.73 Ps)@100 s*         73.6.4W(100.06P5)@91.6 s*           Max Torque (Mm@/rmin)         "1980 s*07.55.4W(75.8S) @100 s*(15.0Water Equaviand)         0.037m*(37)         0.037m*(37)           Fuel Efficiency         28.51 km/kg         SAMT/22.79 km/1 / SM17_10.7NC         64.19.86 km/1 / SM17_11 km/1           Field Efficiency         28.51 km/kg         SAMT/22.79 km/1 / SM17_10.7NC         64.719.86 km/1 / SM17_10.7NC           Field Efficiency         28.51 km/kg         SAMT/SAMT         SM17/6AT         SM17/6AT           Fiend Efficiency         28.51 km/kg         SM17/6AT         SM17/6AT         SM17/6AT           Front Efficiency         1055 - 1060/T         965 - 970(M1).975(MT)         1015 - 1060(AT         Y1.0 LTurbo           Front Supension         Torsio whick Weight (kg)         1430         1450         1450         Y1.0 LTurbo           FATURES & SPECIFICATIONS         EDTM1         SM17/AMT         SM14/AMT         Y1.0 LTurbo         Y1.0 LTurbo           FIAURES & SPECIFICATIONS		1.2LK Carias Dual I	at Dual M/T	1 21 1	K Carica Dual lat Dua		1.01.1	Carica Turka	
"Feb Wull (1)         "Feb Wu									
Max Power         ⊕100 s <sup>+</sup> (Perto) S <sup>+</sup> (EW(77.85) ⊕100 s <sup>+</sup> (CKG) <sup>+</sup> 66 kW(89.73 PS)(9100 s <sup>-1</sup> 73.6 kW(100.06PS)(991.6 s <sup>+</sup> ) ±0100 s <sup>+</sup> (CKG) <sup>+</sup> Max Torque (Mm@/min)         1135973.33 s <sup>+</sup> (Pertol) 96.5971.67 s <sup>+</sup> (CKG) <sup>+</sup> 1135973.33 s <sup>+</sup> ( <sup>+</sup> ) <sup>+</sup> 147.6923.33 s <sup>+</sup> ( <sup>+</sup> ) <sup>+</sup> CS <sup>+</sup> Fuel Tank Capacity (m <sup>+</sup> )         0.035m <sup>+</sup> (37)         0.037m <sup>+</sup> (37)         0.037m <sup>+</sup> (37)         0.037m <sup>+</sup> (37)           Fuel Tank Capacity (m <sup>+</sup> )         2.83 km/1g         5.4472.279 km/1/ SM <sup>+</sup> 2.17 km/1         647.19.86 km/1/ SM <sup>+</sup> 2.11 km/1         647.19.86 km/1/ SM <sup>+</sup> 2.11 km/1         5.4472.279 km/1/ SM <sup>+</sup> 2.17 km/1         647.19.86 km/1/ SM <sup>+</sup> 2.11 km/1         5.4472.279 km/1/ SM <sup>+</sup> 2.17 km/1         5.4772.279 km/1/ SM <sup>+</sup> 2.17 km/1         647.19.86 km/1/ SM <sup>+</sup> 2.11 km/1         5.4472.279 km/1/ SM <sup>+</sup> 2.17 km/1         5.4772.279 km/1/ SM <sup>+</sup> 2.17 km/1         5.4772.4712 km/1/ SM <sup>+</sup> 2.17 km/1         5.4772.4712 km/1/ SM <sup>+</sup> 2.17 km/1 </td <td></td> <td></td> <td></td> <td colspan="3">0.001197m<sup>3</sup> (1197cc)</td> <td colspan="2">0.000998m<sup>3</sup> (998cc)</td>				0.001197m <sup>3</sup> (1197cc)			0.000998m <sup>3</sup> (998cc)		
$\begin{array}{                                    $	Max Power	@100 s <sup>-1</sup> (Pe 57 kW(77.5 @100 s <sup>-1</sup> (Cl	trol) 5PS) NG)"	66 kW(89.73 PS)@100 s <sup>-1</sup>			73.6 kW(100.06PS)@91.6 s <sup>.1</sup>		
Inde name Capabel yith J     0.055m <sup>2</sup> (SSU (Water Equivalent))     0.005 m <sup>2</sup> (Srig)     0.005 m <sup>2</sup> (Srig)       Cale Efficiency     2.8.1 km/kg     SAMT:22.79 km/l / SNT:21.17 km/l     6AT19.89 km/l / SNT:21.17 km/l       Begenerative Briking     —     -     -       Electric Torque Assist during Acceleration     —     -     -       Transmission     SMT     SMT/SATT     SMT/ATT       Forti Brakes     Disc     SMT/ATT       Rar Brakes     Disc     Drum       Forti Suspension     USASTM (Srig)     SMT/ATT       WEGHT     Torsion Beam     Torsion Beam       Yre     1450     1450     1480       FATTER Suspension       VECHT       Value Weight (kg)       1480       EXTENDE       VECHT       Value Weight (kg)       1480       Value Weight (kg)       1480       Value Weight (kg)       Value Weight (kg) <td cols<="" td=""><td>Max Torque (Nm@r/min)</td><td>98.5@71.67 s</td><td>(CNG)</td><td></td><td>113@73.33 s-1</td><td></td><td colspan="2">147.6@33.33 s-1-75 s-1</td></td>	<td>Max Torque (Nm@r/min)</td> <td>98.5@71.67 s</td> <td>(CNG)</td> <td></td> <td>113@73.33 s-1</td> <td></td> <td colspan="2">147.6@33.33 s-1-75 s-1</td>	Max Torque (Nm@r/min)	98.5@71.67 s	(CNG)		113@73.33 s-1		147.6@33.33 s-1-75 s-1	
Ide Start Stop      y     y       Regenerative Braking      -     √       Electric Torque Assist during Acceleration      -     √       Transmission     SMT     SMT/SAMT     SMT/6AT       Front Brakes       √       Rear Brakes       √       Rar Suspension      Torsion Beam        Tyre      180     1055 - 1060       YetEdHT      1480     1480       Kerb Weight (kg)     1015 - 1050 (MT), 1055 - 1060 (MT), 0755 - 1060 (MT), 075 (MT	Fuel Tank Capacity (m³)	Petrol: 0.037m3 (37l)   CNG:			0.037m³ (37l)		0.037m³ (37l)		
Regenerative Braking         -         -         -         V           Electric Torque Assist during Acceleration         -         -         V         V           Transmission         SMT         SMT/SANT         SMT/6AT         SMT/6AT           Front Biakes         Disc         Rear Brakes         Norm         V           Rear Brakes         Drum         Torsion Beam         Torsion Beam         Torsion Beam           Fyre         1955-1060         965-970(MT), 975(AMT)         1015-1030(MT), 1055-1060(AT)           Gross Vehicle Weight (kg)         1480         1480         1480           FEATURES         EMT/E CNG         S MT/AMT         S+ MT/AMT         G 1.0L Turbo MT/AT           WinkED DRLs/Side turn lamp         Halogen Projector         LED Multi-reflector         LED Multi-reflector         LED Multi-reflector           Twin LED DRLs/Side turn lamp         -<		28.51 km/	′kg	5AMT:	22.79 km/l / 5MT: 21.3	71 km/l	6AT:19.86 kr	m/l / 5MT: 21.18 km/l	
Electric Torque Assist during Acceleration     —     —     √       Transmission     SMT     SMT/SAMT     SMT/SAMT     SMT/SAMT       Rar Brakes     Drum     Drum     SMT/SAMT     SMT/SAMT       Rar Brakes     Drum     Drum     Torsion Beam     Drum       Prott Suspension     Instantiation     SMT/SAMT     SMT/SAMT     SMT/SAMT       Rar Suspension     Torsion Beam     Torsion Beam     Instantiation     Instantiation       Kerb Weight (kg)     1055-10600     965-970(MT), 975(AMT)     1015-1030(MT), 1055-1060(AT)       Fextrencos     EMT/E CNG     SMT/AMT     S+MT/AMT     V10L Turbo MT/AT       FEXTENCOS     EMT/E CNG     SMT/AMT     S+MT/AMT     V10L Turbo MT/AT       Extrencos     Halogen Projector     Halogen Projector     LED Multi-reflector     LED Multi-reflector     LED Multi-reflector       Vatora Kit Adalampa (with Follow me Home Function)     —     —     √     √     √       Stell Wheels     Without centre LIT     Without centre LIT     With centre LIT     With centre LIT     With centre LIT       Alor Marchandampa (with Follow me Home Function)     —     —     —     —     √     √       Stell Wheels     Multi-reflector     LED Multi-reflector     LED Multi-reflector     LED Multi-refle		-			√				
Transmission     SMT     SMT/SAMT     SMT/6AT       Front Brakes     Disc     Disc       Bar Brakes     Disc     Disc       Bar Suspension     MacPherson Strut     Struth       Bar Suspension     195/60 R16 (40.64 cm)     1015 - 1030(MT), 1055 - 1060(AT)       Yre     195/60 R16 (40.64 cm)     1015 - 1030(MT), 1055 - 1060(AT)       Weight (kg)     1055 - 1060     965 - 970(MT), 975(AMT)     1015 - 1030(MT), 1055 - 1060(AT)       Gross Weikle Weight (kg)     1480     1450     1480       FATURES & SPECIFICATIONS     EMT/E CNG     SMT/AMT     S+ MT/AMT     G 1.0L Turbo MT/AT       Vin LED DRIs/Side turn lamp     —     —     -     -     -       Vin LED DRIs/Side turn lamp     —     —     -     -     -       Automatic Headlamps (with Follow me     —     —     -     -     -       Signatic Canced LED Rear Combi lamps     Without centre LIT     Without centre LIT     With centre UIT     With centre UIT       Alor Wheel Softer     -     —     —     -     -     -       Sidel Mheels with Wheel cover     -     -     —     -     -       Side Mheels with Wheel Cover     -     -     -     -     -       Rar Wiper & Washer     -     - </td <td></td> <td></td> <td></td> <td></td> <td></td> <td></td> <td></td> <td></td>									
Front Brakes         Disc           Rear Brakes         Drum           Front Suspension         MacPherson Strut           Rear Brakes         Torsion Ream           Tyre         195/60 R16 (40.64 cm)           WEIGHT         Rear Suspension           Torsion Ream         1015 - 1030(MT), 1055 - 1060(AT)           G ross Weilce Weight (Kg)         1055 - 1060           G ross Weilce Weight (Kg)         1480           FEATURES & SPECIFICATIONS         E MT/E CNG           Kerb Weight (Kg)         1480           FEATURES & SPECIFICATIONS         E MT/E CNG           Kerb Weight (Kg)         1480           Features & SPECIFICATIONS         E MT/E CNG           Kerb Weight (Kg)         1400           Features & SPECIFICATIONS         E MT/E CNG           Kerb Weight (Kg)         4           MacDenses         -           Viantaria         4           Matomatic Meadlamps (with Follow me         -           Haogen Projector         LED Multi-reflector           LED Multi-reflector         Without centre LIT           Stight Connected LED Rear Combilamps         Without centre LIT           Without centre LIT         Without centre LIT           Morearch, Size Door, Underb									
Rear Brakes         Drum           Front Suspension         MacPherson Strut           Rear Suspension         Torsion Beam           Tyre         195/60 R16 (40.64 cm)           WEIGHT         1055 - 1060         965 - 970(MT), 975(AMT)         1015 - 1 030(MT), 1055 - 1 060(AT)           Gross Vehicle Weight (kg)         1.480         1.450         1.015 - 1 030(MT), 1055 - 1 060(AT)           FATURES & SPECIFICATIONS         E MT/E CNG         S MT/AMT         S + MT/AMT         G1.0L Turbo MT/AT         V1.0L Turbo MT/AT           EXTERIORS         Halogen Projector         Halogen Projector         LED Multi-reflector         U         √         √           Torisol Signature grille with chrome         —         —         -         √		5MT					Ę	5MT/ 6AT	
Front Suspension       MacPherson Strut         Rear Suspension       Torsion Beam         Tyre       Torsion Beam         WEIGHT       Stock 04.06.4cm)         Weight (kg)       1055 - 1060       965 - 970(MT), 975(AMT)       1015 - 1030(MT), 1055 - 1060(AT)         FATURES & SPECIFICATIONS       EMT/E CNG       SHT/AMT       G 1.01 Turbo MT/AT       V1.01 Turbo MT/AT         EXTERIORS       EMT/E CNG       S MT/AMT       S - 1060(AT)         Headlamps       Halogen Projector       Halogen Projector       LED Multi-reflector       LED Multi-reflector       LED Multi-reflector         Vintout control       -       -       V       V       V       V       V       V       V       V         Headlamps       Without centre LIT       V       V       V					Disc				
Torsion Beam         Torsion Beam         Tyre       195/50 RIS (40.64 cm)         WEIGHT         Kerb Weight (kg)       1015 - 1060       965 - 970(MT), 975(AMT)       1015 - 1030(MT), 1055 - 1060(AT)         Grass Weicle Weight (kg)       1480       1480         FATURES & SPECIFICATIONS       Set MI/AMT       S + MT/AMT       G 1.01 Turbo MT/AT         EMT/E CNG       S # MT/AMT       S + MT/AMT       G 1.01 Turbo MT/AT         Total Colspan="2">Colspan="2"Colspan									
Tyre         195/60 R16 (40.64 cm)           WEIGHT         Kerb Weight (kg)         1055 - 1060         965 - 970(MT), 975(AMT)         1015 - 1030(MT), 1055 - 1060(AT)           Gross Vehicle Weight (kg)         1 480         1450         1480         1480           FEATURES & SPECIFICATIONS         E MT/E CNG         S MT/AMT         G 1.01. Turbo MT/AT         V1.01. Turbo MT/AT         V1.01. Turbo MT/AT         V1.01. Turbo MT/AT           EXTERIORS         Hadgen Projector         Halogen Projector         LED Multi-reflector         LED Multi-reflector         LED Multi-reflector         LED Multi-reflector         LED Multi-reflector         LED Multi-reflector         Multi-reflector         LED Multi	Front Suspension				MacPherson Strut				
WEIGHT         Kerb Weight (kg)         105 - 1060         965 - 970(MT), 975(AMT)         1015 - 1030(MT), 1055 - 1060(AT)           Cross Vehicle Weight (kg)         1480         1450         1480         1480           FEATURES & SPECIFICATIONS         E MT/E CNG         S MT/AMT         S + MT/AMT         G 1.0L Turbo MT/AT         V1.0L Turbo MT/AT           EXTERIORS         Halogen Projector         Halogen Projector         LED Multi-reflector         LED Multi-reflector         LED Multi-reflector         Math - M           Twin LED DRLs/Side turn lamp         —         —         √         √         √         √           Automatic Headlamps (with Follow me Home Function)         —         —         √         √         √         √         √           Stylish Connected LE Dear Combi lamps         Without centre LIT         Without centre LIT <t< td=""><td></td><td></td><td></td><td></td><td></td><td></td><td></td><td></td></t<>									
Kerb Weight (kg)         1055 - 1060         965 - 970(MT), 975(AMT)         1 015 - 1 030(MT), 1055 - 1 060(AT)           Gross Vehicle Weight (kg)         1 480         1 480         1 480         1 480           FATURES & SPECIFICATIONS         EMT/E CNG         SMT/AMT         S+ MT/AMT         G 1.0L Turbo MT/AT         V1.0L Turbo MT/AT           EXTERIORS         Halogen Projector         Halogen Projector         LED Multi-reflector         LED Multi-reflector         LED Multi-reflector         LED Multi-reflector         LED Multi-reflector         UN         V1.0L Turbo MT/AT         V1.0L Turbo MT/AT           Automatic Headlamps (with Follow me Home Function)         —         —         √         <					195/60 R16 (40.64 cm	)			
Gross Vehicle Weight (kg)       1 480       1 450       1 480         FEATURES & SPECIFICATIONS       EMT/E CNG       S MT/AMT       S+ MT/AMT       G 1.0L Turbo MT/AT         EXTERIORS       Halogen Projector       Halogen Projector       LED Multi-reflector       Multi-reflector       Multi-reflector       Multi-reflector       Multi-reflector       Multi-reflector       Multi-reflector       Multi-reflec									
FEATURES & SPECIFICATIONS         E MT/E CNG         S MT/AMT         S + MT/AMT         G 1.0L Turbo MT/AT         V 1.0L Turbo MT/AT           EXTERIORS         Headiamps         Halogen Projector         LED Multi-reflector         V<			60			T)			
EMT/E CNG         S MT/AMT         S+ MT/AMT         G 1.01 Turbo MT/AT         V 1.0L Turbo MT/AT           EXTERIORS         Halogen Projector         Halogen Projector         LED Multi-reflector         LED Multi-reflector         LED Multi-reflector         LED Multi-reflector         LED Multi-reflector         LED Multi-reflector         U </td <td></td> <td>1 480</td> <td></td> <td></td> <td>1 450</td> <td></td> <td colspan="2">1 480</td>		1 480			1 450		1 480		
EMI/AMI     SMI/AMI     MT/AT     MT/AT       EXTERIORS       Extentions       Headlamps     Halogen Projector     Halogen Projector     LED Multi-reflector     LED Multi-reflector       Twin LED DRIs/Side turn lamp     —     —     -     √     √       Automatic Headlamps (with Follow me form Function)     —     —     √     √     √       Toyota signature grille with chrome gamish     √     √     √     √     √       Stylish Connected LED Rear Combil lamps     Without centre LIT     Without centre LIT     With centre IIT     With centre IIT       Alloy Wheels     —     —     —     √(Painted)     √(Painted)     √(Machined Alloy)       Steel Wheels with Wheel cover     √     √     √     √     √       Roof End Spoiler     √     √     √     √     √       Roof End Spoiler     √     √     √     √     √       Kide Plate (Fr & Rr)     √     √     √     √     √       Dual Tone Exterior (In Selected Colours)     —     —     —     √       Dual Tone Exterior (In Selected Colours)     —     —     —     √       Dual Tone Exterior (In Selected Colours)     —     —     —     √       Leadher Wrapped Stee	FEATURES & SPECIFICATIONS	1							
Headlamps     Halogen Projector     LED Multi-reflector     LED Multi-reflector     LED Multi-reflector     LED Multi-reflector       Twin LED DRL/Side turn lamp     —     —     —     √     √     √       Automatic Headlamps (with Follow me Home Function)     —     —     √     √     √       Toyota signature grille with chrome garish     —     —     √     √     √     √       Stylish Connected LED Rear Combi lamps     Without centre LIT     Without centre LIT     With centre UIT     With centre UIT       Alloy Wheels     —     —     —     √     √     √       Stell Wheels with Wheel cover     √     √     √     √     √       Roof End Spoiler     √     √     √     √     √       Skid Plate (Fr & Rr)     √     √     √     √     √       Skid Plate (Fr & Rr)     √     √     √     √     √       Cladding     √     √     √     √     √     √       Shark Fin Antenna     √     √     √     √     √     √       Dual Tone Exterior (In Selected Colours)     —     —     —     —     √       Dual Tone Exterior (In Selected Colours)     —     —     —     √     √									
Twin LED DRLs/Side turn lamp     -     -     √     √     √       Automatic Headlamps (with Follow me Home Function)     -     -     √     √     √       Toyota signature grille with chrome gamish     √     √     √     √     √       Stylish Connected LED Rear Combi lamps     Without centre LIT     Without centre LIT     Without centre LIT     Without centre LIT     With centre LIT       Alloy Wheels     -     -     -     √     √     √       Steel Wheels with Wheel cover     √     √     √     √     √       Rar Wipe & Washer     -     -     -     -     -       Rar Wipe & Washer     -     -     -     √     √       Skid Plate (Fr. & h?)     √     √     √     √     √       Skid Plate (Fr. & h?)     √     √     √     √     √       Skid Plate (Fr. & h?)     √     √     √     √     √       Skid Plate (Fr. & h?)     √     √     √     √     √       Skid Plate (Fr. & h?)     √     √     √     √     √       Skid Plate (Fr. & h?)     √     √     √     √     √       Skid Plate (Fr. & h?)     √     √     √     √     √		E MT/E CNG	S MT/AM	1T	S+ MT/AMT				
Nutomatic Headlamps (with Follow me Home Function)     -     -     V     V       Home Function)     V     V     V     V       garnish     V     V     V     V       Stylish Connected LED Rear Combil lamps     Without centre LIT     Without centre LIT     Without centre LIT       Alloy Wheels     -     -     V(Painted)     V(Painted)     V(Machined Alloy)       Steel Wheels with Wheel cover     V     V     V     V     V       Rear Wiper & Washer     -     -     -     -     -       Rear Wiper & Washer     V     V     V     V     V       Note Edd Spoiler     V     V     V     V     V       Skid Plate (Fr & Rr)     V     V     V     V     V       Vheel arch, Side Door, Underbody     V     V     V     V     V       Cladding     V     V     V     V     V     V       Dual Tone Exterior (In Selected Colours)     -     -     -     -     V       Dual Tone Exterior (In Selected Colours)     -     -     -     V     V       Dual Tone Interior     V     V     V     V     V       Leather Wrapped Steering Wheel     -     -     -							MT/AT	MT/AT	
Home Function)     Image: Constraint of the second se	Headlamps	Halogen Projector	Halogen Proj		LED Multi-reflector		MT/AT ulti-reflector	MT/AT LED Multi-reflector	
Toyota signature grille with chrome gamish     J     J     J     J       gamish     Without centre LIT     Without centre LIT     Without centre LIT     Without centre LIT       Alloy Wheels     —     —     J(Painted)     J(Painted)     J(Machined Alloy)       Steel Wheels with Wheel cover     J     J     —     —     —       Rear Wiper & Washer     —     —     —     J     J       Roof End Spoiler     J     J     J     J     J       Skid Plate (Fr & Rr)     J     J     J     J     J       Vheel arch, Side Door, Underbody     J     J     J     J     J       Cladding     J     J     J     J     J     J       Roof Gamish     J     J     J     J     J     J       Dual Tone Exterior (In Selected Colours)     —     —     —     —     J       Dual Tone Interior     J     J     J     J     J     J       Dual Tone Interior     J     J     J     J     J     J       Leather Wrapped Steering Wheel     —     —     —     —     J       Leather Wrapped Steering Wheel     J     J     J     J     J       Fata B	Headlamps Twin LED DRLs/Side turn lamp	Halogen Projector	Halogen Proj		LED Multi-reflector		MT/AT ulti-reflector	MT/AT LED Multi-reflector	
garnish     Without centre LIT     Without centre LIT     Without centre LIT     Without centre LIT       Alloy Wheels     —     —     /(Painted)     /(Painted)     /(Machined Alloy)       Steel Wheels with Wheel cover     //     //     —     —     —       Rear Wiper & Washer     —     —     —     //     //     //       Rear Wiper & Washer     //     //     //     //     //     //       Roof End Spoiler     //     //     //     //     //     //       Skid Plate (Fr & Rr)     //     //     //     //     //     //       Vibeat ach, Side Door, Underbody     //     //     //     //     //     //       Cladding     //     //     //     //     //     //     //       Roof Garnish     //     //     //     //     //     //       Dual Tone Exterior (In Selected Colours)     —     —     —     —     //       Dual Tone Interior     //     //     //     //     //     //       Dual Tone Interior     //     //     //     //     //     //       Leather Wapped Steering Wheel     —     —     —     —     //       L	Headlamps Twin LED DRLs/Side turn lamp Automatic Headlamps (with Follow me	Halogen Projector —	Halogen Proj —		LED Multi-reflector √		MT/AT ulti-reflector √	MT/AT LED Multi-reflector √	
Alloy Wheels $\sqrt{(Painted)}$ $(Pain$	Headlamps Twin LED DRLs/Side turn lamp Automatic Headlamps (with Follow me Home Function) Toyota signature grille with chrome	Halogen Projector — —	Halogen Proj — —		LED Multi-reflector √ √		MT/AT	MT/AT	
Steel Wheels with Wheel cover $\checkmark$ $\checkmark$ $   -$ Rear Wiper & Washer $    \checkmark$ $\checkmark$ Roof End Spoiler $\checkmark$ $\checkmark$ $\checkmark$ $\checkmark$ $\checkmark$ $\checkmark$ Skid Plate (Fr & Rr) $\checkmark$ $\checkmark$ $\checkmark$ $\checkmark$ $\checkmark$ $\checkmark$ Skid Plate (Fr & Rr) $\checkmark$ $\checkmark$ $\checkmark$ $\checkmark$ $\checkmark$ $\checkmark$ Wheel arch, Side Door, Underbody $\checkmark$ $\checkmark$ $\checkmark$ $\checkmark$ $\checkmark$ $\checkmark$ Cladding $\checkmark$ $\checkmark$ $\checkmark$ $\checkmark$ $\checkmark$ $\checkmark$ $\checkmark$ Roof Garnish $\checkmark$ $\checkmark$ $\checkmark$ $\checkmark$ $\checkmark$ $\checkmark$ Dual Tone Exterior (In Selected Colours) $    \checkmark$ Dual Tone Exterior (In Selected Colours) $   \checkmark$ $\checkmark$ Body coloured ORVMs with Turn Indicator $    \checkmark$ Dual Tone Interior $\checkmark$ $\checkmark$ $\checkmark$ $\checkmark$ $\checkmark$ $\checkmark$ Dual Tone Interior $\checkmark$ $\checkmark$ $\checkmark$ $\checkmark$ $\checkmark$ $\checkmark$ Dual Tone Interior $\checkmark$ $\checkmark$ $\checkmark$ $\checkmark$ $\checkmark$ $\checkmark$ Dual Tone Interior $\checkmark$ $\checkmark$ $\checkmark$ $\checkmark$ $\checkmark$ $\checkmark$ Leather Wrapped Steering Wheel $    \checkmark$ $\checkmark$ Chrome Plated Inside Door Handles $   \checkmark$ $\checkmark$ $\checkmark$ Ita Bottom Steering Wheel $\checkmark$ $\checkmark$ $\checkmark$ $\checkmark$ $\checkmark$ $\checkmark$ $\checkmark$ <td>Headlamps Twin LED DRLs/Side turn lamp Automatic Headlamps (with Follow me Home Function) Toyota signature grille with chrome garnish</td> <td>Halogen Projector — — √</td> <td>Halogen Proj — — √</td> <td>jector</td> <td>LED Multi-reflector √ √</td> <td>LED M</td> <td>MT/AT ulti-reflector √ √</td> <td>MT/AT</td>	Headlamps Twin LED DRLs/Side turn lamp Automatic Headlamps (with Follow me Home Function) Toyota signature grille with chrome garnish	Halogen Projector — — √	Halogen Proj — — √	jector	LED Multi-reflector √ √	LED M	MT/AT ulti-reflector √ √	MT/AT	
Rear Wiper & Washer///Roof End Spoiler $\checkmark$ $\checkmark$ $\checkmark$ $\checkmark$ $\checkmark$ $\checkmark$ $\checkmark$ $\checkmark$ Roof End Spoiler $\checkmark$ $\checkmark$ $\checkmark$ $\checkmark$ $\checkmark$ $\checkmark$ $\checkmark$ $\checkmark$ $\checkmark$ Wheel arch, Side Daor, Underbody $\checkmark$ $\checkmark$ $\checkmark$ $\checkmark$ $\checkmark$ $\checkmark$ $\checkmark$ $\checkmark$ Wheel arch, Side Daor, Underbody $\checkmark$ $\checkmark$ $\checkmark$ $\checkmark$ $\checkmark$ $\checkmark$ $\checkmark$ $\checkmark$ Roof Garnish $\checkmark$ $\checkmark$ $\checkmark$ $\checkmark$ $\checkmark$ $\checkmark$ $\checkmark$ $\checkmark$ Shark Fin Antenna $\checkmark$ $\checkmark$ $\checkmark$ $\checkmark$ $\checkmark$ $\checkmark$ $\checkmark$ Dual Tone Exterior (In Selected Colours) $ \checkmark$ Uv cut Window Glasses $\checkmark$ $\checkmark$ $\checkmark$ Dual Tone Interior $\checkmark$ $\checkmark$ $\checkmark$ $\checkmark$ $\checkmark$ $\checkmark$ Dual Tone Interior $\checkmark$ $\checkmark$ $\checkmark$ $\checkmark$ $\checkmark$ $\checkmark$ Leather Wrapped Steering Wheel $\checkmark$ $\checkmark$ Premium Fabric Seat $\checkmark$ $\checkmark$ $\checkmark$ $\checkmark$ $\checkmark$ $\checkmark$ Premium Fabric Steering Wheel $\checkmark$ $\checkmark$ $\checkmark$ $\checkmark$ $\checkmark$ $\checkmark$ Steering Wheel $\checkmark$ $\checkmark$ $\checkmark$ $\checkmark$ Ital Botton Steering Wheel $\checkmark$ $\checkmark$ $\checkmark$ $\checkmark$ $\checkmark$ $\checkmark$ $\checkmark$ Steering Wheel $\checkmark$ $\checkmark$ $\checkmark$ $\checkmark$ $\checkmark$	Headlamps Twin LED DRLs/Side turn lamp Automatic Headlamps (with Follow me Home Function) Toyota signature grille with chrome garnish Stylish Connected LED Rear Combi lamps	Halogen Projector — — √	Halogen Proj — — √	jector	LED Multi-reflector   Without centre LIT	LED M	MT/AT	MT/AT	
Roof End Spoiler $\checkmark$ $\checkmark$ $\checkmark$ $\checkmark$ $\checkmark$ $\checkmark$ $\checkmark$ Skid Plate (Fr & Rr) $\checkmark$ $\checkmark$ $\checkmark$ $\checkmark$ $\checkmark$ $\checkmark$ $\checkmark$ $\checkmark$ Skid Plate (Fr & Rr) $\checkmark$ $\checkmark$ $\checkmark$ $\checkmark$ $\checkmark$ $\checkmark$ $\checkmark$ $\checkmark$ Roof Garnish $\checkmark$ $\checkmark$ $\checkmark$ $\checkmark$ $\checkmark$ $\checkmark$ $\checkmark$ $\checkmark$ Roof Garnish $\checkmark$ $\checkmark$ $\checkmark$ $\checkmark$ $\checkmark$ $\checkmark$ $\checkmark$ Dual Tone Exterior (In Selected Colours) $\checkmark$ $\checkmark$ UV cut Window Glasses $\checkmark$ $\checkmark$ Body coloured ORVMs with Turn Indicator $\checkmark$ $\checkmark$ $\checkmark$ $\checkmark$ INTERIORS $\checkmark$ Chrome Plated Inside Door Handles $\checkmark$ $\checkmark$ Chrome Plated Inside Door Handles $\checkmark$ $\checkmark$ Premium Fabric Seat $\checkmark$ $\checkmark$ $\checkmark$ $\checkmark$ $\checkmark$ $\checkmark$ Rear Parcel Tray $\checkmark$ $\checkmark$ $\checkmark$ $\checkmark$ Side and Curtain Airbags $\checkmark$ $\checkmark$ Side and Curtain Airbags $\checkmark$ $\checkmark$ Side Stability Control (VSC*) $\checkmark$ $\checkmark$ $\checkmark$ $\checkmark$ $\checkmark$ $\checkmark$ Hill Hold Assist $\checkmark$ $\checkmark$ $\checkmark$ $\checkmark$ $\checkmark$ $\checkmark$ $\checkmark$	Headlamps Twin LED DRLs/Side turn lamp Automatic Headlamps (with Follow me Home Function) Toyota signature grille with chrome garnish Stylish Connected LED Rear Combi lamps Alloy Wheels	Halogen Projector — √ Without centre LIT —	Halogen Proj — — √ Without cent	jector	LED Multi-reflector   Without centre LIT	LED M	MT/AT	MT/AT	
Wheel arch, Side Door, Underbody Cladding     Image: Mark Fin Antenna     Image: Mark Fin Antenna       Xoof Garnish     Image: Mark Fin Antenna     Image: Mark Fin Antenna       Xoof Garnish     Image: Mark Fin Antenna     Image: Mark Fin Antenna       Image: Mark Fin Antenna     Image: Mark Fin Antenna     Image: Mark Fin Antenna       Voru Window Glasses     Image: Mark Fin Antenna     Image: Mark Fin Antenna       Voru Window Glasses     Image: Mark Fin Antenna     Image: Mark Fin Antenna       Voru Window Glasses     Image: Mark Fin Antenna     Image: Mark Fin Antenna       Voru Window Glasses     Image: Mark Fin Antenna     Image: Mark Fin Antenna       Voru Window Glasses     Image: Mark Fin Antenna     Image: Mark Fin Antenna       Voru Window Glasses     Image: Mark Fin Antenna     Image: Mark Fin Antenna       Use Use Undow Glasses     Image: Mark Fin Antenna     Image: Mark Fin Antenna       Dual Tone Interior     Image: Mark Fin Antenna     Image: Mark Fin Antenna       Dual Tone Interior     Image: Mark Fin Antenna     Image: Mark Fin Antenna       Dual Tone Interior     Image: Mark Fin Antenna     Image: Mark Fin Antenna       Dual Tone Interior     Image: Mark Fin Antenna     Image: Mark Fin Antenna       Dual Tone Interior     Image: Mark Fin Antenna     Image: Mark Fin Antenna       Flata Botton Steering Wheel     Image: Mark Fin Antenna <td>Headlamps Twin LED DRLs/Side turn lamp Automatic Headlamps (with Follow me Home Function) Toyota signature grille with chrome garnish Stylish Connected LED Rear Combi lamps Alloy Wheels Steel Wheels with Wheel cover</td> <td>Halogen Projector — √ Without centre LIT —</td> <td>Halogen Proj — — √ Without cent</td> <td>jector</td> <td>LED Multi-reflector   Without centre LIT</td> <td>LED M</td> <td>MT/AT</td> <td>MT/AT LED Multi-reflector √ √ With centre LIT √(Machined Alloy) —</td>	Headlamps Twin LED DRLs/Side turn lamp Automatic Headlamps (with Follow me Home Function) Toyota signature grille with chrome garnish Stylish Connected LED Rear Combi lamps Alloy Wheels Steel Wheels with Wheel cover	Halogen Projector — √ Without centre LIT —	Halogen Proj — — √ Without cent	jector	LED Multi-reflector   Without centre LIT	LED M	MT/AT	MT/AT LED Multi-reflector √ √ With centre LIT √(Machined Alloy) —	
CladdingVVVVVRoof Garnish $\checkmark$ $\checkmark$ $\checkmark$ $\checkmark$ $\checkmark$ $\checkmark$ Roof Garnish $\checkmark$ $\checkmark$ $\checkmark$ $\checkmark$ $\checkmark$ $\checkmark$ Roof Garnish $\checkmark$ $\checkmark$ $\checkmark$ $\checkmark$ $\checkmark$ Dual Tone Exterior (In Selected Colours) $$ $$ $$ $-$ Dual Tone Exterior (In Selected Colours) $$ $$ $$ $-$ UV cut Window Glasses $$ $$ $$ $ \checkmark$ Body coloured ORVMs with Turn Indicator $$ $$ $$ $ \checkmark$ INTERIORS $$ $$ $$ $ \checkmark$ $\checkmark$ Leather Wrapped Steering Wheel $$ $$ $$ $ \checkmark$ Chrome Plated Inside Door Handles $$ $$ $$ $\checkmark$ $\checkmark$ Premium Fabric Seat $\checkmark$ $\checkmark$ $\checkmark$ $\checkmark$ $\checkmark$ $\checkmark$ Ital Bottom Steering Wheel $\checkmark$ $\checkmark$ $\checkmark$ $\checkmark$ $\checkmark$ $\checkmark$ Steering Wheel $\checkmark$ $\checkmark$ $\checkmark$ $\checkmark$ $\checkmark$ $\checkmark$ Steering Wheel $\checkmark$ $\checkmark$ $\checkmark$ $\checkmark$ $\checkmark$ $\checkmark$ Rear Parcel Tray $$ $$ $$ $ \checkmark$ Stide and Curtain Airbags $$ $$ $$ $\checkmark$ $\checkmark$ Head Up Display $$ $$ $$ $ \checkmark$ Stability Control (VSC*) $\checkmark$ $\checkmark$ $\checkmark$ $\checkmark$ $\checkmark$ $\checkmark$ Hill Hold Assist $\checkmark$ $\checkmark$ <	Headlamps Twin LED DRLs/Side turn lamp Automatic Headlamps (with Follow me Home Function) Toyota signature grille with chrome garnish Stylish Connected LED Rear Combi lamps Alloy Wheels Steel Wheels with Wheel cover Rear Wiper & Washer	Halogen Projector — – – Without centre LIT – – –	Halogen Proj — √ Without cent — √	jector	LED Multi-reflector V V Without centre LIT V(Painted) —	LED M	MT/AT	MT/AT LED Multi-reflector / / / With centre LIT /(Machined Alloy) 	
Shark Fin Antenna     J     J     J     J       Dual Tone Exterior (In Selected Colours)           UV cut Window Glasses        -     -       Body coloured ORVMs with Turn Indicator       -     -     -       Dual Tone Interior        -     -     -       Dual Tone Interior        -     -     -       Leather Wrapped Steering Wheel        -     -       Chrome Plated Inside Door Handles       -     -     -       Premium Fabric Seat     -       -     -       Ista Bottom Steering Wheel     -     -     -     -     -       Stear Parcel Tray     -     -     -     -     -       Side and Curtain Airbags     -     -     -     -     -       Head Up Display      -     -     -     -       360 View Camera     -     -     -     -     -       Vehicle Stability Control (VSC*)     -     -     -     -	Headlamps Twin LED DRLs/Side turn lamp Automatic Headlamps (with Follow me Home Function) Toyota signature grille with chrome garnish Stylish Connected LED Rear Combi lamps Alloy Wheels Steel Wheels with Wheel cover Rear Wiper & Washer Roof End Spoiler	Halogen Projector 	Halogen Proj — - - - - - - - - - - - - -	jector	LED Multi-reflector V V Without centre LIT V(Painted)  V V	LED M	MT/AT	MT/AT LED Multi-reflector √ √ With centre LIT √(Machined Alloy) — √ √ √ √ √ √ √ √ √ √ √ ↓ ↓ ↓	
Dual Tone Exterior (In Selected Colours) <td>Headlamps Twin LED DRLs/Side turn lamp Automatic Headlamps (with Follow me Home Function) Toyota signature grille with chrome garnish Stylish Connected LED Rear Combi lamps Alloy Wheels Steel Wheels with Wheel cover Rear Wiper &amp; Washer Roof End Spoiler Skid Plate (Fr &amp; Rr) Wheel arch, Side Door, Underbody Cladding</td> <td>Halogen Projector   Without centre LIT          -</td> <td>Halogen Proj </td> <td>jector</td> <td>LED Multi-reflector <math>\checkmark</math> <math>\checkmark</math> <math>\forall</math> Without centre LIT <math>\checkmark</math>(Painted) — <math>\downarrow</math> <math>\downarrow</math> <math>\downarrow</math> <math>\downarrow</math> <math>\downarrow</math> <math>\downarrow</math></td> <td>LED M</td> <td>MT/AT</td> <td>MT/AT</td>	Headlamps Twin LED DRLs/Side turn lamp Automatic Headlamps (with Follow me Home Function) Toyota signature grille with chrome garnish Stylish Connected LED Rear Combi lamps Alloy Wheels Steel Wheels with Wheel cover Rear Wiper & Washer Roof End Spoiler Skid Plate (Fr & Rr) Wheel arch, Side Door, Underbody Cladding	Halogen Projector   Without centre LIT          -	Halogen Proj 	jector	LED Multi-reflector $\checkmark$ $\checkmark$ $\forall$ Without centre LIT $\checkmark$ (Painted) — $\downarrow$ $\downarrow$ $\downarrow$ $\downarrow$ $\downarrow$ $\downarrow$	LED M	MT/AT	MT/AT	
UV cut Window Glasses            -/         -/         -/         ///         //         //         //         //         //         //         ///         //         //         //         //         //         //         // <th <="" th="">         ///</th>	///	Headlamps Twin LED DRLs/Side turn lamp Automatic Headlamps (with Follow me Home Function) Toyota signature grille with chrome garnish Stylish Connected LED Rear Combi lamps Alloy Wheels Steel Wheels with Wheel cover Rear Wiper & Washer Roof End Spoiler Skid Plate (Fr & Rr) Wheel arch, Side Door, Underbody Cladding Roof Garnish	Halogen Projector 	Halogen Proj 	jector	LED Multi-reflector   Without centre LIT $\sqrt{(Painted)}$ - -   	LED M	MT/AT	MT/AT LED Multi-reflector V V With centre LIT V(Machined Alloy) - - V V V V V V V V V V V V V
Body coloured ORVMs with Turn Indicator      Image: V     Image: V       INTERIORS          Dual Tone Interior     Image: V     Image: V     Image: V       Dual Tone Interior     Image: V     Image: V     Image: V       Dual Tone Interior     Image: V     Image: V     Image: V       Dual Tone Interior     Image: V     Image: V     Image: V       Dual Tone Interior     Image: V     Image: V     Image: V       Chrome Plated Inside Door Handles       Image: V       Premium Fabric Seat     Image: V     Image: V     Image: V       Flat Bottom Steering Wheel     Image: V     Image: V     Image: V       SAFETY     Image: V     Image: V     Image: V       Side and Curtain Airbags       Image: V       Head Up Display       Image: V       360 View Camera       Image: V       Vehicle Stability Control (VSC*)     Image: V     Image: V     Image: V       Image: V     Image: V     Image: V     Image: V     Image: V	Headlamps Twin LED DRLs/Side turn lamp Automatic Headlamps (with Follow me Home Function) Toyota signature grille with chrome garnish Stylish Connected LED Rear Combi lamps Alloy Wheels Steel Wheels with Wheel cover Rear Wiper & Washer Roof End Spoiler Skid Plate (Fr & Rr) Wheel arch, Side Door, Underbody Cladding Roof Garnish Shark Fin Antenna	Halogen Projector — — V Without centre LIT — V — V – V V V V V V V V V V V V V	Halogen Proj 	jector	LED Multi-reflector V V Without centre LIT V(Painted) - - V V V V V V V V V V V V V	LED M	MT/AT ulti-reflector	MT/AT LED Multi-reflector √ √ With centre LIT √(Machined Alloy) 	
INTERIORS           Dual Tone Interior         √ </td <td>Headlamps Twin LED DRLs/Side turn lamp Automatic Headlamps (with Follow me Home Function) Toyota signature grille with chrome garnish Stylish Connected LED Rear Combi lamps Alloy Wheels Steel Wheels with Wheel cover Rear Wiper &amp; Washer Roof End Spoiler Skid Plate (Fr &amp; Rr) Wheel arch, Side Door, Underbody Cladding Shark Fin Antenna Dual Tone Exterior (In Selected Colours)</td> <td>Halogen Projector — — V Without centre LIT — V — V – V V V V V V V V V V V V V</td> <td>Halogen Proj </td> <td>jector</td> <td>LED Multi-reflector V V Without centre LIT V(Painted) - - V V V V V V V V V V V V V</td> <td>LED M</td> <td>MT/AT ulti-reflector</td> <td>MT/AT LED Multi-reflector √ √ With centre LIT √(Machined Alloy) </td>	Headlamps Twin LED DRLs/Side turn lamp Automatic Headlamps (with Follow me Home Function) Toyota signature grille with chrome garnish Stylish Connected LED Rear Combi lamps Alloy Wheels Steel Wheels with Wheel cover Rear Wiper & Washer Roof End Spoiler Skid Plate (Fr & Rr) Wheel arch, Side Door, Underbody Cladding Shark Fin Antenna Dual Tone Exterior (In Selected Colours)	Halogen Projector — — V Without centre LIT — V — V – V V V V V V V V V V V V V	Halogen Proj 	jector	LED Multi-reflector V V Without centre LIT V(Painted) - - V V V V V V V V V V V V V	LED M	MT/AT ulti-reflector	MT/AT LED Multi-reflector √ √ With centre LIT √(Machined Alloy) 	
Dual Tone Interior         J         J         J         J         J         J           Leather Wrapped Steering Wheel             J         J           Chrome Plated Inside Door Handles            J         J         J           Premium Fabric Seat         J         J         J         J         J         J           Flat Bottom Steering Wheel         J         J         J         J         J         J           Rear Parcel Tray          J         J         J         J         J           ShETY          J         J         J         J         J         J           Side and Curtain Airbags            J         J         J           Head Up Display             J         J         J         J         J           Vehicle Stability Control (VSC*)         J         J         J         J         J         J         J         J	Headlamps Twin LED DRLs/Side turn lamp Automatic Headlamps (with Follow me Home Function) Toyota signature grille with chrome garnish Stylish Connected LED Rear Combi lamps Alloy Wheels Steel Wheels with Wheel cover Rear Wiper & Washer Roof End Spoiler Skid Plate (Fr & Rr) Wheel arch, Side Door, Underbody Cladding Roof Garnish Shark Fin Antenna Dual Tone Exterior (In Selected Colours) UV cut Window Glasses	Halogen Projector — — V Without centre LIT — V — V – V V V V V V V V V V V V V	Halogen Proj 	jector	LED Multi-reflector V V Without centre LIT V(Painted)  V V V V V V   V V  	LED M	MT/AT ulti-reflector v v v v painted) - v v v v v v v v v v v v v	MT/AT           LED Multi-reflector           J           V           With centre LIT           J(Machined Alloy)           -           J	
Leather Wrapped Steering Wheel         —         —         —         —         —         ✓           Chrome Plated Inside Door Handles         —         —         —         —         √         √           Premium Fabric Seat         √         √         √         √         √         √           Filat Bottom Steering Wheel         √         √         √         √         √         √           Rear Parcel Tray         —         √         √         √         √         √           SAFETY         —         —         ✓         √         √         √           Side and Curtain Airbags         —         —         —         —         √         √           Head Up Display         —         —         —         —         √         √           360 View Camera         —         —         —         —         √         √           Vehicle Stability Control (VSC*)         √         √         √         √         √         √	Headlamps Twin LED DRLs/Side turn lamp Automatic Headlamps (with Follow me Home Function) Toyota signature grille with chrome garnish Stylish Connected LED Rear Combi lamps Alloy Wheels Steel Wheels with Wheel cover Rear Wiper & Washer Roof End Spoiler Skid Plate (Fr & Rr) Wheel arch, Side Door, Underbody Cladding Roof Garnish Shark Fin Antenna Dual Tone Exterior (In Selected Colours) UV cut Window Glasses Body coloured ORVMs with Turn Indicator	Halogen Projector — — V Without centre LIT — V — V – V V V V V V V V V V V V V	Halogen Proj 	jector	LED Multi-reflector V V Without centre LIT V(Painted)  V V V V V V   V V  	LED M	MT/AT ulti-reflector v v v v painted) - v v v v v v v v v v v v v	MT/AT           LED Multi-reflector           J           V           With centre LIT           J(Machined Alloy)           -           J	
Chrome Plated Inside Door Handles           -/         -/         /         /           Premium Fabric Seat         /         /         /         //         //         //         //           Flat Bottom Steering Wheel         //         /         //         //         //         //         //           Flat Bottom Steering Wheel         //         //         //         //         //         //           Steer Parcel Tray          //         //         //         //         //           Stde and Curtain Airbags            //         //         //           Head Up Display             //         //           360 View Camera             //         //           Whick Stability Control (VSC*)         //         //         //         //         //         //	Headlamps Twin LED DRLs/Side turn lamp Automatic Headlamps (with Follow me Home Function) Toyota signature grille with chrome garnish Stylish Connected LED Rear Combi lamps Alloy Wheels Steel Wheels with Wheel cover Rear Wiper & Washer Roof End Spoiler Skid Plate (Fr & Rr) Wheel arch, Side Door, Underbody Cladding Shark Fin Antenna Dual Tone Exterior (In Selected Colours) UV cut Window Glasses Body coloured ORVMs with Turn Indicator INTERIORS	Halogen Projector — - - - Without centre LIT — - - - - - - - - - - - - -	Halogen Proj 	jector	LED Multi-reflector $\checkmark$ $\checkmark$ Without centre LIT $\checkmark$ (Painted) — $\downarrow$ $\downarrow$ $\downarrow$ $\downarrow$ $\downarrow$ $\downarrow$ $\downarrow$ $\downarrow$	LED M	MT/AT ulti-reflector V V v ocentre LIT Painted) 	MT/AT           LED Multi-reflector           √	
Premium Fabric Seat         J         Rear Parcel Tray         J         J         J         J         J         Rear Parcel Tray         J         J         J         J         J         J         J         Rear Parcel Tray         J </td <td>Headlamps Twin LED DRLs/Side turn lamp Automatic Headlamps (with Follow me Home Function) Toyota signature grille with chrome garnish Stylish Connected LED Rear Combi lamps Alloy Wheels Steel Wheels with Wheel cover Rear Wiper &amp; Washer Roof End Spoiler Skid Plate (Fr &amp; Rr) Wheel arch, Side Door, Underbody Cladding Roof Garnish Shark Fin Antenna Dual Tone Exterior (In Selected Colours) UV cut Window Glasses Body coloured ORVMs with Turn Indicator INTERIORS Dual Tone Interior</td> <td>Halogen Projector — - - - Without centre LIT — - - - - - - - - - - - - -</td> <td>Halogen Proj </td> <td>jector</td> <td>LED Multi-reflector <math>\checkmark</math> <math>\checkmark</math> Without centre LIT <math>\checkmark</math>(Painted) — <math>\downarrow</math> <math>\downarrow</math> <math>\downarrow</math> <math>\downarrow</math> <math>\downarrow</math> <math>\downarrow</math> <math>\downarrow</math> <math>\downarrow</math></td> <td>LED M</td> <td>MT/AT ulti-reflector V V v ocentre LIT Painted) </td> <td>MT/AT           LED Multi-reflector           √           √           √           With centre LIT           √(Machined Alloy)           −           √</td>	Headlamps Twin LED DRLs/Side turn lamp Automatic Headlamps (with Follow me Home Function) Toyota signature grille with chrome garnish Stylish Connected LED Rear Combi lamps Alloy Wheels Steel Wheels with Wheel cover Rear Wiper & Washer Roof End Spoiler Skid Plate (Fr & Rr) Wheel arch, Side Door, Underbody Cladding Roof Garnish Shark Fin Antenna Dual Tone Exterior (In Selected Colours) UV cut Window Glasses Body coloured ORVMs with Turn Indicator INTERIORS Dual Tone Interior	Halogen Projector — - - - Without centre LIT — - - - - - - - - - - - - -	Halogen Proj 	jector	LED Multi-reflector $\checkmark$ $\checkmark$ Without centre LIT $\checkmark$ (Painted) — $\downarrow$ $\downarrow$ $\downarrow$ $\downarrow$ $\downarrow$ $\downarrow$ $\downarrow$ $\downarrow$	LED M	MT/AT ulti-reflector V V v ocentre LIT Painted) 	MT/AT           LED Multi-reflector           √           √           √           With centre LIT           √(Machined Alloy)           −           √	
Flat Bottom Steering Wheel         Image: View Camera         Image: View Camera <th< td=""><td>Headlamps Twin LED DRLs/Side turn lamp Automatic Headlamps (with Follow me Home Function) Toyota signature grille with chrome garnish Stylish Connected LED Rear Combi lamps Alloy Wheels Steel Wheels with Wheel cover Rear Wiper &amp; Washer Roof End Spoiler Skid Plate (Fr &amp; Rr) Wheel arch, Side Door, Underbody Cladding Roof Garnish Shark Fin Antenna Dual Tone Exterior (In Selected Colours) UV cut Window Glasses Body coloured ORVMs with Turn Indicator INTERIORS Dual Tone Interior Leather Wrapped Steering Wheel</td><td>Halogen Projector — - - - Without centre LIT — - - - - - - - - - - - - -</td><td>Halogen Proj </td><td>jector</td><td>LED Multi-reflector <math>\checkmark</math> <math>\checkmark</math> Without centre LIT <math>\checkmark</math>(Painted) — <math>\downarrow</math> <math>\downarrow</math> <math>\downarrow</math> <math>\downarrow</math> <math>\downarrow</math> <math>\downarrow</math> <math>\downarrow</math> <math>\downarrow</math></td><td>LED M</td><td>MT/AT ulti-reflector v v v v centre LIT Painted) - v v v v v v v v v v v v v</td><td>MT/AT           LED Multi-reflector           √           √           √           √           √           √(Machined Alloy)           −           √</td></th<>	Headlamps Twin LED DRLs/Side turn lamp Automatic Headlamps (with Follow me Home Function) Toyota signature grille with chrome garnish Stylish Connected LED Rear Combi lamps Alloy Wheels Steel Wheels with Wheel cover Rear Wiper & Washer Roof End Spoiler Skid Plate (Fr & Rr) Wheel arch, Side Door, Underbody Cladding Roof Garnish Shark Fin Antenna Dual Tone Exterior (In Selected Colours) UV cut Window Glasses Body coloured ORVMs with Turn Indicator INTERIORS Dual Tone Interior Leather Wrapped Steering Wheel	Halogen Projector — - - - Without centre LIT — - - - - - - - - - - - - -	Halogen Proj 	jector	LED Multi-reflector $\checkmark$ $\checkmark$ Without centre LIT $\checkmark$ (Painted) — $\downarrow$ $\downarrow$ $\downarrow$ $\downarrow$ $\downarrow$ $\downarrow$ $\downarrow$ $\downarrow$	LED M	MT/AT ulti-reflector v v v v centre LIT Painted) - v v v v v v v v v v v v v	MT/AT           LED Multi-reflector           √           √           √           √           √           √(Machined Alloy)           −           √	
Rear Parcel Tray          I         I         I           SAFETY             I         I           Side and Curtain Airbags            I         I         I           Head Up Display            I         I         I           360 View Camera            I         I         I           Vehicle Stability Control (VSC*)         I         I         I         I         I         I           Hill Hold Assist         I         I         I         I         I         I         I	Headlamps Twin LED DRLs/Side turn lamp Automatic Headlamps (with Follow me Home Function) Toyota signature grille with chrome garnish Stylish Connected LED Rear Combi lamps Alloy Wheels Steel Wheels with Wheel cover Rear Wiper & Washer Roof End Spoiler Skid Plate (Fr & Rr) Wheel arch, Side Door, Underbody Cladding Shark Fin Antenna Dual Tone Exterior (In Selected Colours) UV cut Window Glasses Body coloured ORVMs with Turn Indicator INTERIORS Dual Tone Interior Leather Wrapped Steering Wheel Chrome Plated Inside Door Handles	Halogen Projector — - - - - - - - - - - - - -	Halogen Proj — - - - - - - - - - - - - -	jector	LED Multi-reflector $\checkmark$ $\checkmark$ Without centre LIT $\checkmark$ (Painted) — $\checkmark$ $\checkmark$ $\checkmark$ $\checkmark$ $\checkmark$ $\checkmark$ $\checkmark$ $\checkmark$	LED M	MT/AT	MT/AT           LED Multi-reflector           √           √           √           √           √           √(Machined Alloy)           −           √	
SAFETY	Headlamps Twin LED DRLs/Side turn lamp Automatic Headlamps (with Follow me Home Function) Toyota signature grille with chrome garnish Stylish Connected LED Rear Combi lamps Alloy Wheels Steel Wheels with Wheel cover Rear Wiper & Washer Roof End Spoiler Skid Plate (Fr & Rr) Wheel arch, Side Door, Underbody Cladding Roof Garnish Shark Fin Antenna Dual Tone Exterior (In Selected Colours) UV cut Window Glasses Body coloured ORVMs with Turn Indicator INTERIORS Dual Tone Interior Leather Wrapped Steering Wheel Chrome Plated Inside Door Handles Premium Fabric Seat	Halogen Projector — — √ Without centre LIT — √ ↓ ↓ ↓ ↓ ↓ ↓ ↓ ↓ ↓ ↓ ↓ ↓ ↓	Halogen Proj 	jector	LED Multi-reflector   Without centre LIT $\sqrt{(Painted)}$ - -   	LED M	MT/AT ulti-reflector v v v v n centre LIT Painted) v v v v v v v v v v v v v	MT/AT           LED Multi-reflector           √           √           With centre LIT           √(Machined Alloy)           −           √	
Side and Curtain Airbags            √         √           Head Up Display            -         √         √           360 View Camera            -         √         √           Vehicle Stability Control (VSC®)         √         √         √         √         √         √           Hill Hold Assist         √         √         √         √         √         √	Headlamps Twin LED DRLs/Side turn lamp Automatic Headlamps (with Follow me Home Function) Toyota signature grille with chrome garnish Stylish Connected LED Rear Combi lamps Alloy Wheels Steel Wheels with Wheel cover Rear Wiper & Washer Roof End Spoiler Skid Plate (Fr & Rr) Wheel arch, Side Door, Underbody Cladding Roof Garnish Shark Fin Antenna Dual Tone Exterior (In Selected Colours) UV cut Window Glasses Body coloured ORVMs with Turn Indicator INTERIORS Dual Tone Interior Leather Wrapped Steering Wheel Chrome Plated Inside Door Handles Premium Fabric Seat Flat Bottom Steering Wheel	Halogen Projector — — – – – Without centre LIT — – – – – – – – – – – – – –	Halogen Proj — – – – – – – – – – – – – –	jector	LED Multi-reflector   Without centre LIT $\sqrt{(Painted)}$ - -   	LED M	MT/AT ulti-reflector v v v v n centre LIT Painted) 	MT/AT           LED Multi-reflector           √           √           √           √           √           √(Machined Alloy)           −           √	
Head Up Display	Headlamps Twin LED DRLs/Side turn lamp Automatic Headlamps (with Follow me Home Function) Toyota signature grille with chrome garnish Stylish Connected LED Rear Combi lamps Alloy Wheels Steel Wheels with Wheel cover Rear Wiper & Washer Roof End Spoiler Skid Plate (Fr & Rr) Wheel arch, Side Door, Underbody Cladding Dual Tone Exterior (In Selected Colours) Duv Cut Window Glasses Body coloured ORVMs with Turn Indicator INTERIORS Dual Tone Interior Leather Wrapped Steering Wheel Chrome Plated Inside Door Handles Premium Fabric Seat Flat Bottom Steering Wheel Rear Parcel Tray	Halogen Projector — — – – – Without centre LIT — – – – – – – – – – – – – –	Halogen Proj — – – – – – – – – – – – – –	jector	LED Multi-reflector   Without centre LIT $\sqrt{(Painted)}$ - -   	LED M	MT/AT ulti-reflector v v v v n centre LIT Painted) 	MT/AT           LED Multi-reflector           √           √           √           √           √           √(Machined Alloy)           −           √	
360 View Camera	Headlamps Twin LED DRLs/Side turn lamp Automatic Headlamps (with Follow me Home Function) Toyota signature grille with chrome garnish Stylish Connected LED Rear Combi lamps Alloy Wheels Steel Wheels with Wheel cover Rear Wiper & Washer Roof End Spoiler Skid Plate (Fr & Rr) Wheel arch, Side Door, Underbody Cladding Roof Garnish Shark Fin Antenna Dual Tone Exterior (In Selected Colours) UV cut Window Glasses Body coloured ORWAs with Turn Indicator INTERIORS Dual Tone Exterior (In Selected Colours) UV cut Window Glasses Body coloured ORWAs with Turn Indicator INTERIORS Dual Tone Exterior (In Selected Colours) UF cut Window Glasses Body coloured ORWAs with Turn Indicator INTERIORS Dual Tone Interior Leather Wrapped Steering Wheel Chrome Plated Inside Door Handles Premium Fabric Seat Flat Bottom Steering Wheel Rear Parcel Tray SAFETY	Halogen Projector — — - - - - - - - - - - - - -	Halogen Proj 	jector	LED Multi-reflector   Without centre LIT $\sqrt{(Painted)}$ - -   	LED M	MT/AT ulti-reflector v v v v n centre LIT Painted) v v v v v v v v v v v v v	MT/AT           LED Multi-reflector           J           V           With centre LIT           v(Machined Alloy)           -           J           V	
Vehicle Stability Control (VSC*)         J         <	Headlamps Twin LED DRLs/Side turn lamp Automatic Headlamps (with Follow me Home Function) Toyota signature grille with chrome garnish Stylish Connected LED Rear Combi lamps Alloy Wheels Steel Wheels with Wheel cover Rear Wiper & Washer Roof End Spoiler Skid Plate (Fr & Rr) Wheel arch, Side Door, Underbody Cladding Roof Garnish Shark Fin Antenna Dual Tone Exterior (In Selected Colours) UV cut Window Glasses Body coloured ORVMs with Turn Indicator INTERIORS Dual Tone Interior Leather Wrapped Steering Wheel Chrome Plated Inside Door Handles Premium Fabric Seat Flat Bottom Steering Wheel Rear Parcel Tray SAFETY Side and Curtain Airbags	Halogen Projector — — - - - - - - - - - - - - -	Halogen Proj 	jector	LED Multi-reflector   Without centre LIT $\sqrt{(Painted)}$ - -   	LED M	MT/AT ulti-reflector v v v v n centre LIT Painted) v v v v v v v v v v v v v	MT/AT           LED Multi-reflector           √           √           √           √           √           √(Machined Alloy)           −           √	
Hill Hold Assist √ √ √ √ √ √	Headlamps Twin LED DRLs/Side turn lamp Automatic Headlamps (with Follow me Home Function) Toyota signature grille with chrome garnish Stylish Connected LED Rear Combi lamps Alloy Wheels Steel Wheels with Wheel cover Rear Wiper & Washer Roof End Spoiler Skid Plate (Fr & Rr) Wheel arch, Side Door, Underbody Cladding Dual Tone Exterior (In Selected Colours) Dual Tone Exterior (In Selected Colours) Dual Tone Exterior (In Selected Colours) UV cut Window Glasses Body coloured ORVMs with Turn Indicator INTERIOR5 Dual Tone Exterior Wheel Chrome Plated Inside Door Handles Premium Fabric Seat Flat Bottom Steering Wheel Rear Parcel Tray Side and Curtain Airbags Head Up Display	Halogen Projector — - - - - - - - - - - - - -	Halogen Proj 	jector	LED Multi-reflector $\checkmark$ $\checkmark$ Without centre LIT $\checkmark$ (Painted) — $\neg$ $\checkmark$ $\checkmark$ $\checkmark$ $\checkmark$ $\checkmark$ $\checkmark$ $\checkmark$ $\checkmark$	LED M	MT/AT ulti-reflector v v v v n centre LIT Painted) v v v v v v v v v v v v v	MT/AT           LED Multi-reflector           √           √           √           With centre LIT           √(Machined Alloy)           −           √	
	Headlamps Twin LED DRLs/Side turn lamp Automatic Headlamps (with Follow me Home Function) Toyota signature grille with chrome garnish Stylish Connected LED Rear Combi lamps Alloy Wheels Steel Wheels with Wheel cover Rear Wiper & Washer Roof End Spoiler Sikd Plate (Fr & Rr) Wheel arch, Side Door, Underbody Cladding Roof Garnish Shark Fin Antenna Dual Tone Exterior (In Selected Colours) UV cut Window Glasses Body coloured ORVMs with Turn Indicator INTERIORS Dual Tone Exterior (In Selected Colours) UV cut Window Glasses Body coloured ORVMs with Turn Indicator INTERIORS End Spoiler State Manged State Flat Bottom Steering Wheel Chrome Plated Inside Door Handles Premium Fabric Seat Flat Bottom Steering Wheel Rear Parcel Tray Side and Curtain Airbags Head Up Display 360 View Camera	Halogen Projector — — - - - - - - - - - - - - -	Halogen Proj 	jector	LED Multi-reflector   Without centre LIT $\sqrt{(Painted)}$ - -   	LED M	MT/AT ulti-reflector v v v v v v v v v v v v v	MT/AT           LED Multi-reflector           J           Vith centre LIT           v(Machined Alloy)           J           V           V           J           V      V	
	Headlamps Twin LED DRLs/Side turn lamp Automatic Headlamps (with Follow me Home Function) Toyota signature grille with chrome garnish Stylish Connected LED Rear Combi lamps Alloy Wheels Steel Wheels with Wheel cover Rear Wiper & Washer Roof End Spoiler Skid Plate (Fr & Rr) Wheel arch, Side Door, Underbody Cladding Roof Garnish Shark Fin Antenna Dual Tone Exterior (In Selected Colours) UV cut Window Glasses Body coloured ORVMs with Turn Indicator INTERIORS Dual Tone Interior Leather Wrapped Steering Wheel Chrome Plated Inside Door Handles Premium Fabric Seat Flat Bottom Steering Wheel Rear Parcel Tray Side and Curtain Airbags Head Up Display 360 View Camera Vehicle Stability Control (VSC*)	Halogen Projector — – – V Without centre LIT – – V V V V V V V V V V V V V	Halogen Proj 	jector	LED Multi-reflector	LED M	MT/AT ulti-reflector v v v v ncentre LIT Painted) 	MT/AT           LED Multi-reflector           √           √           √           √           √           √(Machined Alloy)           −           √	

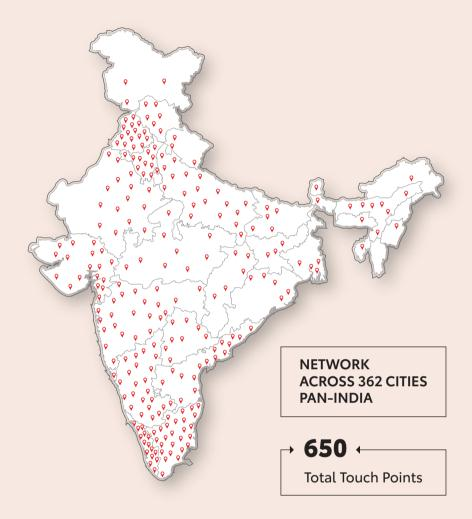
FEATURES & SPECIFICATIONS					
	E MT/E CNG	S MT/AMT	S+ MT/AMT	G 1.0L Turbo MT/AT	V 1.0L Turbo MT/AT
SAFETY					
Rear View Camera	-	-	—	√	√
Reverse Parking Sensors	1	√	√	√	~
(with Infographic Display) ABS with EBD					
ABS with EBD Seat Belt Reminder	√	√	√	1	√
(Driver + Co Driver) - Lamp & Buzzer	√	√	√	√	√
Seat Belt Reminder (Rear) - Lamp & Buzzer <sup>M</sup>	1	√	1	√	√
All 3-Point ELR Seat Belts	1	1	1	1	1
Rear Defogger (Electric)	1	1	1	1	1
Anti-theft Security System	_	√	√	√	1
ISOFIX Child Seat Restraint System	1	1	1	√	1
Inside Rear View Mirror (Day/Night)	√(Manual)	√(Manual)	√(Manual)	√(Manual)	√(Auto)
Over Speed Alert	-	_	_	√	1
Door & Lock Status	_	_	_	√	√
Battery Status	_	-	_	√	1
Headlamp & Hazard Lights	_	_	_	√	√
INFOTAINMENT					
Smartplay Cast Touch screen infotainment system	_	17.78cm (7 inch)	17.78cm (7 inch)	17.78cm (7 inch)	22.86cm (9 Inch)
ARKAMYS Tuning (Surround Sense)	_	_	_	_	1
Android Auto and Apple CarPlay (Wireless)	_	√	1	1	√
Over the Air Update (OTA)	_	1	1	1	1
USB and Bluetooth Connectivity	_	√	√	√	1
Speakers (4N)	_	1	1	1	1
Tweeters (2N)	_	_	_	1	1
Multi Information Display (TFT Color)	_	_	_	1	1
COMFORT AND CONVENIENCE		1	I		I
Wireless Charger	_	_	_	√	1
Paddle Shifters	-	_	_	AT Only	AT Only
Cruise Control	_	_	_	_	1
Steering Column Adjustment	√(Tilt)	√(Tilt)	√(Tilt)	√(Tilt & Telescopic)	√(Tilt & Telescopic)
Electrically Adjustable ORVMs	-	√	√	√	√
Electrically Foldable ORVMs	_	√	√	√	√ (Auto)
Engine Push Start/Stop With Smart Key	-	-	_	Y	√
Keyless Entry System	√	√	√	√	√
Steering Wheel Mounted Controls	-	√	√	√	√
Height Adjustable Driver Seat	-	-	_	√	√
Front Center Armrest (Sliding Type With Storage)	_	-	_	~	~
Rear Foldable Seats (60:40 Split)	√	√	√	√	1
Adjustable Seat Headrest (Front & Rear)	1	√	√	√	√
Power windows (Front & Rear)	√	√	√	√	√
Driver Power Window Auto up/down with Anti-pinch	$\checkmark$	√	1	4	1
Automatic Climate Control	√	√	√	√	√
Rear AC Vents	_	_	_	√	1
Fast USB Charging Sockets (Type A & C) (Rear)	_	_	_	√	~
Front Footwell light	-	-	_	√	1
Gear Shift Indicator(MT Only)	1	√	√	1	1
Toyota iCONNECT					
Remote Check & control (Climate control, Lock/unlock, Hazard lights, Headlights, distance to empty)	_	-	_	4	V
Smart watch & Hey Siri voice assistant compatibility	_	_	_	√	√
Vehicle safety & security-Auto collision notification, tow alert, Find my car & valet profile	-	-	_	~	~
Service connect-Vehicle health & Malfunction indicator	_	-	-	1	1

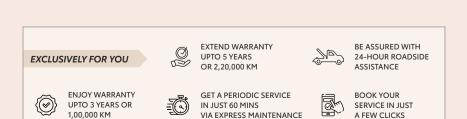
#### **Disclaimer for**

1 - Spare tyre wheel is steel material. Size is 195/60 R16 (40.64cm).

2 - Application features & displays may vary depending on different operating systems or smartphone devices used. Avoid using the phone while driving for your safety. Apple CarPlay is registered trademark of Apple Inc. Android Auto is registered Trademark of Google Inc. Bluetooth is a registered trademark of Bluetooth SIG.

### **DEALER NETWORK**





\*Toyota Sales & Service network as on 1st May 2024.

\*\*Map and Locations are Indicative only. Not to be considred as actuals.

### COLOURS















#### For more information, visit www.toyotabharat.com You can Talk to Toyota at 1800-309-0001 (BSNL/MTNL Toll Free No.) or +91-80-45059000 (Direct No.)

Note: Vehicles pictured and specifications detailed in this brochure may vary between models and equipment. Addition of extra features may change figures in this chart. Toyota Kirloskar Motor Pvt. Ltd. reserves the right to alter the details of specifications and equipment without a notice. Actual colour of the vehicle body & upholstery might differ slightly from the images depicted in this brochure. Features are grade specific.





SCAN TO EXPLORE MORE

