



T

Punch.ev

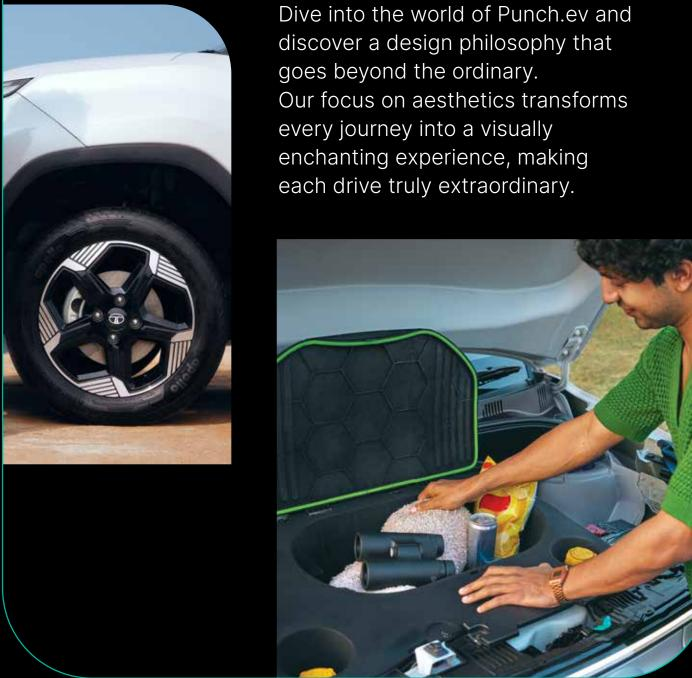
introducing **Punch.ev**





beyond — design







— exterior



smart — digital DRLs

Be it day or night, stand out as you go beyond.



auto LED — projector headlamps

Go beyond with hassle-free auto headlamps for crystal clear visibility even at night.



sequential front — side indicators

Add a touch of class to every turn you make.



Level up your storage game with the Frunk – a front storage designed for all your essentials.





electric ORVM with — auto fold

Add style and function with mirrors that automatically fold.

front LED fog lamps with <u>— cornering function</u>

Navigate with confidence using advanced Front LED Fog Lamps with cornering function.





electric front - charging lid

Power up in style.

shark — fin antenna

Amp up style and functionality with the smart Shark Fin Antenna.





R16 diamond - cut alloys

Roll in style beyond everyday with R16 Alloy Wheels.

— interior



digital — dashboard

Premium experience with multi layered dashboard and phygital touch-points.



smart digital — steering wheel

Elevate the in-cabin experience with Digital Steering Wheel with illuminated logo at the centre.



jeweled control knob

Add a touch of finesse to every shift with the stylish Jeweled Control Knob.

phygital control panel

Physical and digital controls integrated for an ergonomic and aesthetic appeal.





steering mounted controls

For a focused driving experience.




mood — lights

Go beyond just playing music. Set your mood and sync seamlessly with the rhythm of your favourite track.

illuminated cooled — glove box

Keep things cool while you're on the go.





auto —

dimming IRVM

Say no to distracting flashes.

beyond — safety





Introducing Punch.ev, your reliable companion ensuring safety as you venture beyond everyday. Because with Punch.ev, safety is your constant travel mate on the road less ordinary.





360° surround view — camera system

Park easy with eyes all around. The 360° Surround View Camera System gives you a perspective beyond everyday.

blind spot — view monitor

Boost up your visibility and go beyond.






EPB with — auto hold

Simply enhance safety and convenience on your busy city drives.



SOS calling — function^{###}

A feature we hope you'd never have to use.



Stay protected with the safety cocoon of 6 Airbags as standard.





hill — descent control

Navigate downhill confidently with Hill Descent Control.

hill — hold control

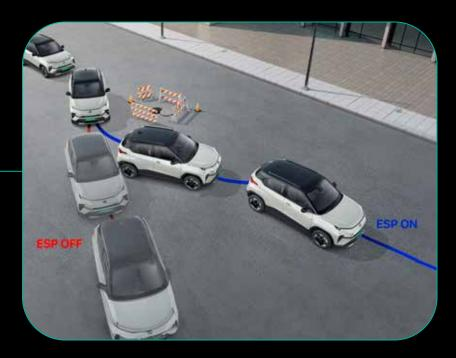
Conquer uphill terrains effortlessly with Hill Hold Control.





all 4 disc — brakes

Enhance braking efficiency for more control.



ESP –

Drive confidently with Electronic Stability Program (ESP) that comes standard in Punch.ev.



ISOFIX —

Secure ISOFIX anchorage for added child safety.



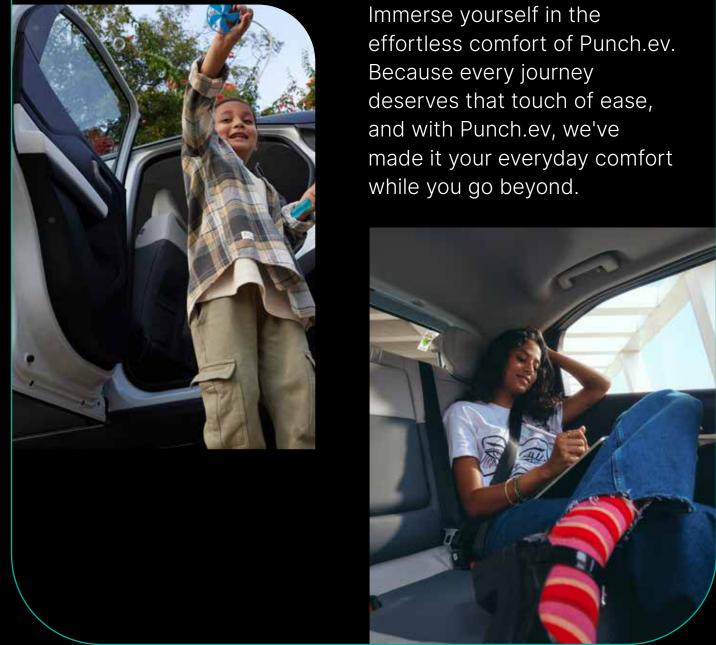
- BNCAP 5-star rating


- 31.46/32 in Adult Occupancy Protection*
- 45/49 in Child Occupancy Protection*



beyond — comfort









air purifier with — AQI display

Thanks to the Air Purifier you can now make sure you breathe clean and fresh air.



front ventilated — seats

Comfort takes centre stage with ultra bolstered Ventilated Front Seats.



USB type C fast charging port

Power up all your gadgets while on-the-go.

90° opening — doors

Walking in and out of your car has never felt easier with 90° Opening Doors.





voice assisted — electric sunroof

Invite the sun to your journeys by day, and the moon to your escapades at night.

cruise — control

Enjoy relaxed driving with Cruise Control for journeys that take you beyond.





rain — sensing wipers

Eliminate the hassle of unpredictable showers with Rain Sensing Wipers.

rear wiper and — auto defogger

Nothing should come in between you and an unhindered driving experience.





4 speakers & — 2 tweeters

Immerse yourself in quality sound with a system featuring 4 Speakers and 2 Tweeters.



366 litre boot space

For all your belongings and beyond. We've got room for all of it!

beyond technology





Discover the groundbreaking tech





Arcade.ev — app suite~

Arcade.ev will defintely spice up the entertainment factor in your already great in-car experience.



26.03 cm digital — cockpit

The intuitive Digital Cockpit, with multi-dial view.



26.03 cm HD infotainment — by HARMAN

Enjoy an immersive experience with the 26.03 cm HD Infotainment System by HARMAN.

wireless Android Auto[™]& — Apple CarPlay[™]

Stay connected wirelessly with Android Auto[™] and Apple CarPlay[™].





multiple voice assistants ("Hey Tata", Alexa, Siri, Google Assistant)

Interact seamlessly with Multiple Voice Assistants.

W 1.

wireless — smartphone charger

Don't get tangled up in wires. Power up your devices with the Wireless Smartphone Charger.



beyond performance





Unleash the dynamic performance that resides within the heart of Punch.ev, where power and efficiency converge to transcend the ordinary driving experience.





paddle shifters for multi — mode regen

Enjoy single pedal like drive while adding range to your journey.



multi drive modes — eco, city & sport

Match your drive with your mood. Eco, City, or Sport, choose as you like.

acti.ev — architecture

Unparalleled efficiency powered by the cutting-edge acti.ev Architecture.





liquid cooled — IP67 battery pack

Long lasting battery, suited for Indian conditions.

power — electronics

Smart algorithms to control vehicle electronics.





motor — type

Enjoy the efficiency of a Permanent Magnet Synchronous Motor.

power —

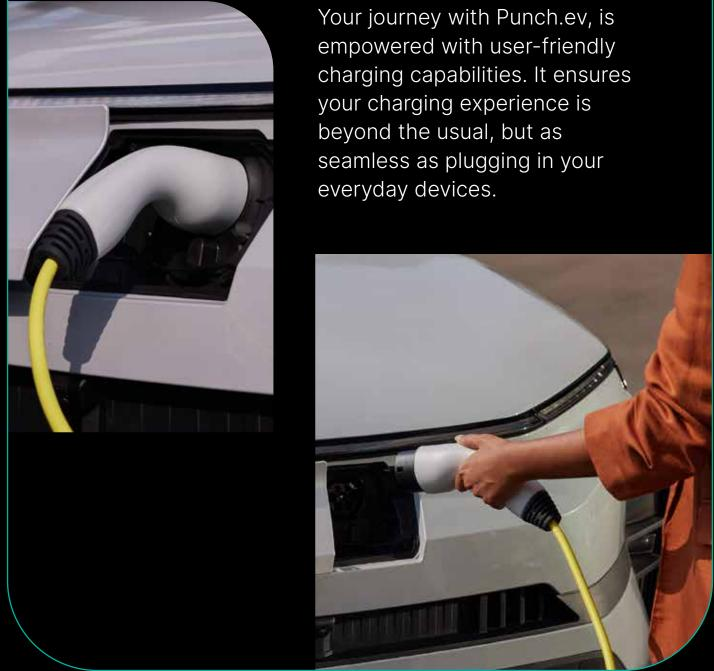
Experience the thrill of 90 kW power, delivering a performance beyond everyday.

instant — torque

Feel the electrifying rush of 190 Nm of instant torque and accelerate beyond everyday.

beyond - power







• DC — fast charger

Charge quickly. SOC 10% - 80% in 56⁴ minutes.

• 7.2 kW AC home — wall box charger

Charge conveniently at home. SOC 10%-100% in 3.6^A hours and 5^A hours for Long Range.

• AC home — wall box charger

Charge efficiently. SOC 10%-100% in 9.4^A hours and 13.5^A hours for Long Range.

• 15A portable — charger

Charge anywhere from a 15A socket. SOC 10%-100% in

9.4[•] hours and 13.5[•] hours for Long Range.

iectric driver is intermediate in the second sec	Punch.ev - technical specifications and features		
Motor (Type) Permanent Magnet Synchronous Motor Electric Motor Power (WV) 60 90 Batter Koror Torque (Nm) 114 190 Multi Drive Modes City & Sport Mode Eco, City & Sport Mode Battery Pack (WM) 25 35 Thermal Management System Liquid Cooled System Ingress Protection for Motor & Battery Pack 1957 Acceleration (0-100 km/h in sec) 13.5 9.5' Emission Zero Talipipe Emission smart drive features Multi-Mode Regenerative Braking 1 4 Levels (Level 0 - 1 - 2 - 3) 0 - No Regen 13 - Max Regen Paddle Shifters to Control Regen Modes < (Not available in Smart) ~ Customizable Single Pedal Drive ~ ~ dimensions Unladen Ground Clearance (mm) 3857 × 1742 × 1633 Boot space (Line) 3857 Steering Electric ally Power Assisted Turning Circle Fadius (m) <5 brakee Front, Rear Front - Disc, Rear - Drum All - Disc suspension Filter Size 195/60 R16 195/60 R16 Charging Standard CCS2 Portable			
Electric Motor Power (kW) 60 90 Electric Motor Torque (Nm) 114 190 Multi Drive Modes City & Sport Mode Ec, City & Sport Mode Battery Pack (kWh) 25 35 Thermal Management System Liquid Cooled System IP67 Acceleration (0-100 km/h in sec) 13.5' 9.5' Emission Zero Tailpipe Emission smart drive features Smart Regenerative Braking Multi-Mode Regenerative Braking I 4 Levels Customizable Single Pedal Drive ✓ ✓ dimensions ✓ (Not available in Smart) ✓ Boot space (Litre) 3857 × 1742 × 1633 Multe-Mode Regenerative Braking I 4 Levels Uniadem Ground Clearance (mm) 3857 × 1742 × 1633 ✓ Wheelbase (mm) 2445 ✓ Uniadem Ground Clearance (mm) 190 Boot space (Litre) Steering Electrically Power Assisted Turning Circle Radius (m) <5 Steering Front Raar Front - Disc, Rear - Drum All - Disc suspension Independent, Lower Wishbone, McPherson Strut with Coil Spring And Shock Absorber wheels & tyres 185/70 R15 195/60 R16 Size 195/60 R16 195/60 R16 (Ohry in Emgons) <5 <t< th=""><th>electric drivetrain</th><th></th><th></th></t<>	electric drivetrain		
Electric Motor Power (kW) 60 90 Electric Motor Torque (Nm) 114 190 Multi Drive Modes City & Sport Mode Ec, City & Sport Mode Battery Pack (kWh) 25 35 Thermal Management System Liquid Cooled System IP67 Acceleration (0-100 km/h in sec) 13.5' 9.5' Emission Zero Tailpipe Emission smart drive features Smart Regenerative Braking Multi-Mode Regenerative Braking I 4 Levels Customizable Single Pedal Drive ✓ ✓ dimensions ✓ (Not available in Smart) ✓ Boot space (Litre) 3857 × 1742 × 1633 Multe-Mode Regenerative Braking I 4 Levels Uniadem Ground Clearance (mm) 3857 × 1742 × 1633 ✓ Wheelbase (mm) 2445 ✓ Uniadem Ground Clearance (mm) 190 Boot space (Litre) Steering Electrically Power Assisted Turning Circle Radius (m) <5	Motor (Type)	Permanent Magnet Synchronous Motor	
Multi Drive Modes City & Sport Mode Eco, City & Sport Mode Battery Pack (Wh) 25 35 Thermal Management System Liquid Cooled System IP67 Ingress Protection for Motor & Battery Pack IP67 9.5° Acceleration (0-100 km/h in sec) 13.5° 9.5° Emission Zero Tallpipe Emission smart drive features Multi-Mode Regenerative Braking I 4 Levels Customizable Single Pedal Drive ✓ ✓ Customizable Single Pedal Drive ✓ ✓ dimensions ✓ ✓ Length X Wdh X Height (mm) 3857 × 1742 × 1633 Wheelbase (mm) 2445 Unladen Ground Clearance (mm) 190 Boot space (Litre) 366 Steering Electrically Power Assisted Turning Circle Radius (m) <5			
Multi Drive Modes City & Sport Mode Eco, City & Sport Mode Battery Pack (KWh) 25 35 Thermal Management System Liquid Cooled System IP67 Ingress Protection for Motor & Battery Pack IP67 5.° Acceleration (0-100 km/h in sec) 13.5° 9.5° Emission Zero Tailpipe Emission smart drive features Multi-Mode Regenerative Braking I 4 Levels Customizable Single Pedal Drive ✓ Customizable Single Pedal Drive ✓ Customizable Single Pedal Drive ✓ Undednessions ✓ Length x Width x Height (mm) 3857 x 1742 x 1633 Wheelbase (mm) 2445 Unladen Ground Clearance (mm) 190 Boot space (Litre) 366 Steering Electrically Power Assisted Turning Circle Radius (m) <5			
Battery Pack (kWh) 25 35 Thermal Management System Liquid Cooled System Ingress Protection for Motor & Battery Pack IP67 Acceleration (0-100 km/h in sec) 13.5' 9.5' Emission Zero Tallpipe Emission smart drive features Multi-Mode Regenerative Braking I 4 Levels (Level 0 - 1 - 2 - 3) 0 - No Regen I 3 - Max Regen Paddle Shifters to Control Regen Modes < (Not available in Smart)			Eco. City & Sport Mode
Thermal Management System Liquid Cooled System Ingress Protection for Motor & Battery Pack IP67 Acceleration (0-100 km/h in sec) 13.5° 9.5° Emission Zero Tailpipe Emission smart drive features Multi-Mode Regenerative Braking I 4 Levels (Level 0 - 1 2 - 3) 0 - No Regen I 3 - Max Regen Paddle Shifters to Control Regen Modes ✓ (Not available in Smart) ✓ Customizable Single Pedal Drive ✓ ✓ Length x Width x Height (mm) 3857 × 1742 × 1633 ✓ Wheelbase (mm) 2445 Generative Braking ✓ Unladen Ground Clearance (mm) 190 Boot space (Urler) 366 steering Electrically Power Assisted Turning Circle Radius (m) <5			
Ingress Protection for Motor & Battery Pack IP67 Acceleration (0-100 km/h in sec) 13.5' 9.5' Emission Zero Tailpipe Emission smart Acceleration (0-100 km/h in sec) 2/5' Smart Regenerative Braking Multi-Mode Regenerative Braking I 4 Levels (Level 0 - 1 - 2 - 3) 0 - No Regen I 3 - Max Regen Paddle Shifters to Control Regen Modes ✓ (Not available in Smart) ✓ Customizable Single Pedal Drive ✓ ✓ dimensions ✓ (Not available in Smart) ✓ Length X Whath X Height (mm) 3857 × 1742 × 1633 Wheelbase (nm) 2445 Unladen Ground Clearance (mm) 190 Boot space (Litre) 366 steering Electrically Power Assisted Turning Circle Radius (m) <5			
Acceleration (0-100 km/h in sec) 13.5' 9.5' Emission Zero Tallpipe Emission smart drive features Multi-Mode Regenerative Braking I 4 Levels (Level 0 - 1 - 2 - 3) 0 - No Regen I 3 - Max Regen Padle Shifters to Control Regen Modes < (Not available in Smart)			
Emission Zero Tailpipe Emission smart drive features Multi-Mode Regenerative Braking I 4 Levels Smart Regenerative Braking Multi-Mode Regenerative Braking I 4 Levels Paddle Shifters to Control Regen Modes < (Not available in Smart)			
smart drive featuresMulti-Mode Regenerative Braking 14 Levels (Level 0 - 1 - 2 - 3) 0 - No Regen 13 - Max RegenPaddle Shifters to Control Regen Modes< (Not available in Smart)			
Smart Regenerative Braking Multi-Mode Regenerative Braking I 4 Levels (Level 0 - 1 - 2 - 3) 0 - No Regen I 3 - Max Regen Paddle Shifters to Control Regen Modes < (Not available in Smart)		Zero Tailpipe Emission	
Paddle Shifters to Control Regen Modes ✓ (Not available in Smart) ✓ Customizable Single Pedal Drive ✓ ✓ dimensions 3857 × 1742 × 1633 ✓ Length × Width X Height (mm) 3857 × 1742 × 1633 ✓ Wheelbase (mm) 2445 ✓ Unladen Ground Clearance (mm) 190 Boot space (Litre) 366 Steering Electrically Power Assisted ✓ Turning Circle Radius (m) <5			
Customizable Single Pedal Drive ✓ dimensions ✓ Length x Width x Height (mm) 3857 × 1742 × 1633 Wheelbase (mm) 2445 Uhladen Ground Clearance (mm) 190 Boot space (Litre) 366 steering Electrically Power Assisted Turning Circle Radius (m) <5	Daddla Shiftara ta Cantral Dagan Madaa		
dimensionsLength x Width x Height (mm)3857 × 1742 × 1833Wheelbase (mm)2445Unladen Ground Clearance (mm)190Boot space (Litre)366steeringElectrically Power AssistedTurning Circle Radius (m)<5	<u> </u>		
Length x Width x Height (mm)3857 × 1742 × 1633Wheelbase (mm)2445Unladen Ground Clearance (mm)190Boot space (Litre)366steeringElectrically Power AssistedTurning Circle Radius (m)<5			
Wheelbase (mm)2445Uniaden Ground Clearance (mm)190Boot space (Litre)366steeringElectrically Power AssistedSteeringElectrically Power AssistedTurning Circle Radius (m)<5			
Unladen Ground Clearance (mm) 190 Boot space (Litre) 366 steering Electrically Power Assisted Turning Circle Radius (m) <5			
Boot space (Litre) 366 steering Electrically Power Assisted Turning Circle Radius (m) <5			
steering Electrically Power Assisted Steering Electrically Power Assisted Turning Circle Radius (m) <5			
Steering Electrically Power Assisted Turning Circle Radius (m) <5		3	66
Turning Circle Radius (m)<5brakesFront, RearFront - Disc, Rear - DrumAll - DiscsuspensionIndependent, Lower Wishbone, Kerner Strut with Coil SpringRear SuspensionIndependent, Lower Wishbone, Kerner Strut with Coil Spring And Shock Absorberwheels & tyres185/70 R15Size195/60 R16 (Only in Empowered)Low Rolling Resistance Tires✓Charging StandardCCS2Portable Charging CableYesCharger Type Included3.3 kW AC Wall Box, 7.2 kW AC Wall Box, DC Fast ChargerCharger Type Included3.3 kW AC Wall BoxEstimated Regular Charging Time (SOC 10% to 100% from any 15A plug point)~ 3.6 hrEstimated AC Fast Charging Time (SOC 10% to 100% from 52 kW AC Fast Charger)~ 3.6 hrEstimated DC Fast Charging Time (SOC 10% to 100% from 50 kW DC Fast Charger)~ 56 minsEstimated DC Fast Charging Time (SOC 10% to 100% from 50 kW DC Fast Charger)~ 56 minsBattery Pack and Motor Warranty8 Year or 1,60,000 km (whichever is earlier)	steering		
brakesFront, RearFront - Disc, Rear - DrumAll - DiscsuspensionIndependent, Lower Wishbone, McPherson Strut with Coil SpringRear SuspensionIndependent, Lower Wishbone, McPherson Strut with Coil Spring And Shock Absorberwheels & tyres185/70 R15Size185/70 R16195/60 R16195/60 R16(Only in Empowered)195/60 R16Low Rolling Resistance Tires✓ChargingCCS2Portable Charging CableYesCharger Type Included3.3 kW AC Wall Box, 7.2 kW AC Wall Box, DC Fast ChargerCharger Type Included3.3 kW AC Wall BoxEstimated Regular Charging Time (SOC 10% to 100% from any 15A plug point)9.4*hrEstimated AC Fast Charging Time (SOC 10% to 100% from 50 kW DC Fast Charger)~ 3.6*hrEstimated DC Fast Charging Time (SOC 10% to 80% from 50 kW DC Fast Charger)~ 56* minswarranty8 Year or 1,60,000 km (whichever is earlier)			
Front, RearFront - Disc, Rear - DrumAll - DiscsuspensionIndependent, Lower Wishbone, McPherson Strut with Coil Spring Rear SuspensionSemi-independent Twist Beam With Coil Spring And Shock Absorber wheels & tyresMatcher Strutt185/70 R15 195/60 R16 (Only in Empowered)195/60 R16 195/60 R16Low Rolling Resistance TiresCharging Charging StandardCharging QableYesCharging OptionsHome, 3.3 kW AC Wall Box, 7.2 kW AC Wall Box, DC Fast Charger3.3 kW or 7.2 kW AC Wall Box, DC Fast ChargerCharger Type Included3.3 kW AC Wall Box3.3 kW or 7.2 kW AC Wall Box, DC Fast ChargerStimated Regular Charging Time (SOC 10% to 100% from any AC Fast Charger)~ 3.6 hr~ 56 hr insEstimated AC Fast Charging Time (SOC 10% to 100% from 7.2 kW AC Fast Charger)~ 3.6 hr~ 56 hr insEstimated DC Fast Charging Time (SOC 10% to 80% from 50 kW DC Fast Charger)~ 3.6 hr~ 56 hr insBattery Pack and Motor Warranty8 Year or 1,60,000 km (whichever is earlier)		<	<5
suspensionIndependent, Lower Wishbone, McPherson Strut with Coil Spring Rear SuspensionRear SuspensionSemi-independent Twist Beam With Coil Spring And Shock Absorber wheels & tyresSize185/70 R15 (Only in Empowered)Low Rolling Resistance TiresCharging Charging StandardCharging QoptionsCCS2 Portable Charging CableCharger Type Included3.3 kW AC Wall Box, 7.2 kW AC Wall Box, DC Fast ChargerCharger Type Included3.3 kW AC Wall BoxEstimated Regular Charging Time (SOC 10% to 100% from 7.2 kWCS0C 10% to 100% from 7.2 kW AC Fast Charger)~ 3.6 hrEstimated DC Fast Charging Time (SOC 10% to 80% from 50 kW DC Fast Charger)~ 56 minsEstimated DC Fast Charging Time (SOC 10% to 80% from 50 kW DC Fast Charger)~ 56 minsBattery Pack and Motor Warranty8 Year or 1,60,000 km (whichever is earlier)	brakes		
Front SuspensionIndependent, Lower Wishbone, McPherson Strut with Coll Spring Semi-independent Twist Beam With Coll Spring And Shock Absorber wheels & tyresRear SuspensionSemi-independent Twist Beam With Coll Spring And Shock Absorber 195/60 R16 (Only in Empowered)Size185/70 R15 (Only in Empowered)Low Rolling Resistance TiresCharging StandardCCS2Portable Charging CableYesCharging OptionsHome, 3.3 kW AC Wall Box, 7.2 kW AC Wall Box, DC Fast ChargerCharger Type Included3.3 kW AC Wall Box 3.3 kW or 7.2 kW AC Wall BoxEstimated Regular Charging Time (SOC 10% to 100% from 7.2 kW AC Fast Charger)9.4 hr ~ 13.5 hrEstimated DC Fast Charging Time (SOC 10% to 100% from 7.2 kW~ 3.6 hr ~ 56 hrEstimated DC Fast Charging Time (SOC 10% to 80% from 50 kW DC Fast Charger)~ 56 hr ~ 56 hrEstimated DC Fast Charging Time (SOC 10% to 80% from 50 kW DC Fast Charger)~ 56 hr ~ 56 hrBattery Pack and Motor Warranty8 Year or 1,60,000 km (whichever is earlier)		Front - Disc, Rear - Drum	All - Disc
Rear Suspension wheels & tyresSemi-independent Twist Beam With Coll Spring And Shock AbsorberSize185/70 R15 195/60 R16 (Only in Empowered)Low Rolling Resistance Tires✓Charging StandardCCS2Portable Charging CableYesCharging OptionsHome, 3.3 kW AC Wall Box, 7.2 kW AC Wall Box, DC Fast ChargerCharging Options3.3 kW AC Wall Box 0 CFast ChargerCharging Options3.3 kW AC Wall Box 0 CFast ChargerCharging Options3.3 kW AC Wall Box 0 C Fast ChargerCharger Type Included3.3 kW AC Wall Box 0 C Fast ChargerSemimated Regular Charging Time (SOC 10% to 100% from 7.2 kW AC Fast Charger)~ 9.4 hr ~ 13.5 hrEstimated DC Fast Charging Time (SOC 10% to 80% from 50 kW DC Fast Charger)~ 56 hr ~ 56 hr ~ 56 hrEstimated DC Fast Charging Time (SOC 10% to 80% from 50 kW DC Fast Charger)~ 56 hr ~ 56 hr ~ 56 hrBattery Pack and Motor Warranty8 Year or 1,60,000 km (whichever is earlier)			
wheels & tyres185/70 R15 195/60 R16 (Only in Empowered)Low Rolling Resistance TiresCharging Resistance TiresCharging StandardCCS2Portable Charging CableYesCharging OptionsCharger Type Included3.3 kW AC Wall Box, 7.2 kW AC Wall Box, DC Fast ChargerCharger Type Included3.3 kW AC Wall BoxSize Charger Type IncludedSize Charger Type IncludedSoc 10% to 100% from any 15A plug point)Estimated AC Fast Charging Time (SOC 10% to 100% from 7.2 kW AC Fast Charger)Estimated DC Fast Charging Time (SOC 10% to 80% from 50 kW DC Fast Charger)Estimated DC Fast Charging Time (SOC 10% to 80% from 50 kW DC Fast Charger)WarrantyBattery Pack and Motor Warranty8 Year or 1,60,000 km (whichever is earlier)	Front Suspension	Independent, Lower Wishbone,	McPherson Strut with Coil Spring
185/70 R15 195/60 R16 (Only in Empowered)Low Rolling Resistance Tires✓Low Rolling Resistance Tires✓Charging✓Charging StandardCCS2Portable Charging CableYesCharging OptionsHome, 3.3 kW AC Wall Box, 7.2 kW AC Wall Box, DC Fast ChargerCharger Type Included3.3 kW AC Wall BoxEstimated Regular Charging Time (SOC 10% to 100% from any 15A plug point)~ 9.4 hrEstimated AC Fast Charging Time (SOC 10% to 100% from 7.2 kW~ 3.6 hrCost Colom to 100% from 7.2 kW AC Fast Charger)~ 56 hrinsEstimated DC Fast Charging Time (SOC 10% to 80% from 50 kW DC Fast Charger)~ 56 hrinsEstimated Pack and Motor Warranty8 Year or 1,60,000 km (whichever is earlier)		Semi-independent Twist Beam Wi	ith Coil Spring And Shock Absorber
Size195/60 R16 (Only in Empowered)195/60 R16Low Rolling Resistance TireschargingCharging StandardCCS2Portable Charging CableCharging OptionsHome, 3.3 kW AC Wall Box, 7.2 kW AC Wall Box, DC Fast ChargerCharger Type Included3.3 kW AC Wall BoxEstimated Regular Charging Time (SOC 10% to 100% from any 15A plug point)Estimated AC Fast Charging Time (SOC 10% to 100% from 7.2 kWEstimated DC Fast Charging Time (SOC 10% to 100% from 50 kW DC Fast Charger)Estimated DC Fast Charging Time (SOC 10% to 80% from 50 kW DC Fast Charger)MarrentyBattery Pack and Motor Warranty8 Year or 1,60,000 km (whichever is earlier)	wheels & tyres		
(Only in Empowered)Low Rolling Resistance TireschargingCharging StandardCCS2Portable Charging CableYesCharging OptionsHome, 3.3 kW AC Wall Box, 7.2 kW AC Wall Box, DC Fast ChargerCharger Type Included3.3 kW AC Wall BoxEstimated Regular Charging Time (SOC 10% to 100% from any 15A plug point)~ 9.4 hrEstimated AC Fast Charging Time (SOC 10% to 100% from 7.2 kW~ 3.6 hrCharger)~ 3.6 hr~ 5 hrEstimated DC Fast Charging Time (SOC 10% to 80% from 50 kW DC Fast Charger)~ 56 minsEstimated DC Fast Charging Time (SOC 10% to 80% from 50 kW DC Fast Charger)~ 56 minsBattery Pack and Motor Warranty8 Year or 1,60,000 km (whichever is earlier)			
Low Rolling Resistance TireschargingCharging StandardCCS2Portable Charging CableYesCharging OptionsHome, 3.3 kW AC Wall Box, 7.2 kW AC Wall Box, DC Fast ChargerCharger Type Included3.3 kW AC Wall BoxEstimated Regular Charging Time (SOC 10% to 100% from any 15A plug point)3.3 kW AC Wall BoxEstimated AC Fast Charging Time (SOC 10% to 100% from 7.2 kW~ 9.4 hrSoc 10% to 100% from 7.2 kW AC Fast Charger)~ 3.6 hrEstimated DC Fast Charging Time (SOC 10% to 80% from 50 kW DC Fast Charger)~ 56 minsMarranty8 Year or 1,60,000 km (whichever is earlier)	Size		195/60 R16
chargingCharging StandardCCS2Portable Charging CableYesCharging OptionsHome, 3.3 kW AC Wall Box, 7.2 kW AC Wall Box, DC Fast ChargerCharger Type Included3.3 kW AC Wall BoxEstimated Regular Charging Time (SOC 10% to 100% from any 15A plug point)~ 9.4 hrEstimated AC Fast Charging Time (SOC 10% to 100% from 7.2 kW~ 3.6 hrCharger)~ 56 hrEstimated DC Fast Charging Time (SOC 10% to 80% from 50 kW DC Fast Charger)~ 56 hrEstimated DC Fast Charging Time (SOC 10% to 80% from 50 kW DC Fast Charger)~ 56 hrBattery Pack and Motor Warranty8 Year or 1,60,000 km (whichever is earlier)			
Charging StandardCCS2Portable Charging CableYesCharging OptionsHome, 3.3 kW AC Wall Box, 7.2 kW AC Wall Box, DC Fast ChargerCharger Type Included3.3 kW AC Wall BoxEstimated Regular Charging Time (SOC 10% to 100% from any 15A plug point) $\sim 9.4^{+}$ hrEstimated AC Fast Charging Time (SOC 10% to 100% from 7.2 kW $\sim 3.6^{+}$ hrSoc 10% to 100% from 7.2 kW $\sim 3.6^{+}$ hrEstimated DC Fast Charging Time (SOC 10% to 80% from 50 kW DC Fast Charger) $\sim 56^{+}$ minsEstimated DC Fast Charging Time (SOC 10% to 80% from 50 kW DC Fast Charger) $\sim 56^{+}$ minsBattery Pack and Motor Warranty8 Year or 1,60,000 km (whichever is earlier)		\checkmark	×
Portable Charging CableYesCharging OptionsHome, 3.3 kW AC Wall Box, 7.2 kW AC Wall Box, DC Fast ChargerCharger Type Included3.3 kW AC Wall BoxEstimated Regular Charging Time (SOC 10% to 100% from any 15A plug point)3.3 kW or 7.2 kW AC Wall BoxEstimated AC Fast Charging Time (SOC 10% to 100% from 7.2 kW~ 9.4 hr(SOC 10% to 100% from 7.2 kW AC Fast Charger)~ 3.6 hrEstimated DC Fast Charging Time (SOC 10% to 80% from 50 kW DC Fast Charger)~ 56 minswarranty Battery Pack and Motor Warranty8 Year or 1,60,000 km (whichever is earlier)			
Charging OptionsHome, 3.3 kW AC Wall Box, 7.2 kW AC Wall Box, DC Fast ChargerCharger Type Included3.3 kW AC Wall Box3.3 kW or 7.2 kW AC Wall BoxEstimated Regular Charging Time (SOC 10% to 100% from any 15A plug point)~ 9.4 hr~ 13.5 hrEstimated AC Fast Charging Time (SOC 10% to 100% from 7.2 kW~ 3.6 hr~ 5 hr(SOC 10% to 100% from 7.2 kW~ 3.6 hr~ 5 hrAC Fast Charger)~ 56 hr~ 56 hrEstimated DC Fast Charging Time (SOC 10% to 80% from 50 kW~ 56 hr~ 56 hrDC Fast Charger)% Year or 1,60,000 km (whichever is earlier)			
Charging OptionsDC Fast ChargerCharger Type Included3.3 kW AC Wall Box3.3 kW or 7.2 kW AC Wall BoxEstimated Regular Charging Time (SOC 10% to 100% from any 15A plug point)~ 9.4 hr~ 13.5 hrEstimated AC Fast Charging Time (SOC 10% to 100% from 7.2 kW~ 3.6 hr~ 13.5 hr(SOC 10% to 100% from 7.2 kW~ 3.6 hr~ 5 hrAC Fast Charger)~ 3.6 hr~ 5 hrEstimated DC Fast Charging Time (SOC 10% to 80% from 50 kW~ 56 hins~ 56 hinsDC Fast Charger)S Year or 1,60,000 km (whichever is earlier)	Portable Charging Cable		
Charger Type Included3.3 kW AC Wall Box3.3 kW or 7.2 kW AC Wall BoxEstimated Regular Charging Time (SOC 10% to 100% from any 15A plug point)~ 9.4 hr~ 13.5 hrEstimated AC Fast Charging Time (SOC 10% to 100% from 7.2 kW AC Fast Charger)~ 3.6 hr~ 5 hrEstimated DC Fast Charging Time (SOC 10% to 80% from 50 kW DC Fast Charger)~ 56 mins~ 56 minsBattery Pack and Motor Warranty8 Year or 1,60,000 km (whichever is earlier)	Charging Options	DC Fast Charger	
Estimated Regular Charging Time (SOC 10% to 100% from any 15A plug point)~ 9.4 hr~ 13.5 hrEstimated AC Fast Charging Time (SOC 10% to 100% from 7.2 kW AC Fast Charger)~ 3.6 hr~ 5 hrEstimated DC Fast Charging Time (SOC 10% to 80% from 50 kW DC Fast Charger)~ 56 mins~ 56 minsWarranty Battery Pack and Motor Warranty8 Year or 1,60,000 km (whichever is earlier)			
(SOC 10% to 100% from any 15A plug point)~ 9.4 hr~ 13.5 hrEstimated AC Fast Charging Time (SOC 10% to 100% from 7.2 kW AC Fast Charger)~ 3.6 hr~ 5 hrEstimated DC Fast Charging Time (SOC 10% to 80% from 50 kW DC Fast Charger)~ 56 mins~ 56 minsMarranty8 Year or 1,60,000 km (whichever is earlier)		3.3 kW AC Wall Box	3.3 kW or 7.2 kW AC Wall Box
15A plug point)Image: Second seco			
Estimated AC Fast Charging Time (SOC 10% to 100% from 7.2 kW AC Fast Charger)~ 3.6 ^A hr~ 5 ^A hrEstimated DC Fast Charging Time (SOC 10% to 80% from 50 kW DC Fast Charger)~ 56 ^A mins~ 56 ^A minswarrantyBattery Pack and Motor Warranty8 Year or 1,60,000 km (whichever is earlier)		~ 9.4 ⁻ hr	~ 13.5 ⁻ hr
(SOC 10% to 100% from 7.2 kW AC Fast Charger)~ 3.6 ^A hr~ 5 ^A hrEstimated DC Fast Charging Time (SOC 10% to 80% from 50 kW DC Fast Charger)~ 56 ^A mins~ 56 ^A minswarranty8 Year or 1,60,000 km (whichever is earlier)			
AC Fast Charger)AC Fast Charging TimeEstimated DC Fast Charging Time (SOC 10% to 80% from 50 kW~ 56^ minsDC Fast Charger)~ 56^ minswarranty8 Year or 1,60,000 km (whichever is earlier)			
Estimated DC Fast Charging Time (SOC 10% to 80% from 50 kW DC Fast Charger)~ 56 ^A mins~ 56 ^A minswarranty8 Year or 1,60,000 km (whichever is earlier)		~ 3.6 nr	~ 5 Nr
(SOC 10% to 80% from 50 kW~ 56^ mins~ 56^ minsDC Fast Charger)warrantyWarranty8 Year or 1,60,000 km (whichever is earlier)			
DC Fast Charger)warrantyBattery Pack and Motor Warranty8 Year or 1,60,000 km (whichever is earlier)		~ 56 ⁴ mine	~ 56 ⁴ mins
warrantyBattery Pack and Motor Warranty8 Year or 1,60,000 km (whichever is earlier)			
Battery Pack and Motor Warranty 8 Year or 1,60,000 km (whichever is earlier)			
		8 Year or 1,60,000 km (whichever is earlier)	
	2		
driving range			
Certified Full Charge Range 265 [#] 365 [#]		265#	365#
(MIDC Part 1 + Part 2)			
Range (km) C75 190-210 ³ 270-290 ³		190-210	270-290*
safety			
		5 Star	
BNCAP Score AOP 31.46 / 32.00	BNCAP Score AOP	31.46 / 32.00	
	BNCAP Score COP	45 / 49.00	

multiple colour choices — to pick from



seaweed



daytona grey



fearless red



pristine white

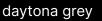
adventure

(single tone or dual tone depending on persona pack)











fearless red



pristine white



smart

smart

- > LED Headlamps
- Smart Digital DRLs
- > Smart Digital Steering Wheel
- > Fully Automatic Temperature Control
- > Phygital Control Panel
- Air Purifier
- Multi-mode Regen
- > 6 Airbags
- Electronic Stability Program
- ABS with EBD
- Hill Hold Assist
- > ISOFIX
- iTPMS
- > Rear Parking Sensor
- > Power Window (Front Doors)
- > Impact Sensing Auto Door Unlock
- > 2 Drive Modes City/Sport
- > R15 Steel Wheels with Cover
- > Height Adjustable Driver Seat
- Illuminated Cooled Glovebox
- Electric Tailgate Release
- ZConnect^{##} & Smart Watch Connectivity^{^^}
- > 3.3 kW AC Wall Box Charger

adventure

adventure and adventure LR

- in addition to smart+

- LED Projector Headlamps
- Sequential Front Side Indicators
- > Welcome & Goodbye Sequence
- Cruise Control
- > Push Button Start/Stop (PEPS)
- Electric Adjustable ORVM
- Front LED Fog Lamps with Cornering Function
- Follow Me Home Headlights
- > Jeweled Control Knob (LR Only)

smart +

- in addition to smart
- Prismatic IRVM
- > Steering Mounted Controls
- > Paddle Shifters for Multi-mode Regen
- > Power Window (All 4 doors)
- > 17.78 cm Infotainment by HARMAN
- > 4 Speakers + 2 Tweeters
- ➤ Android AutoTM and Apple CarPlayTM
- > Camera Based Reverse Park Assist

adventure s and adventure s LR

- in addition to adventure & adventure LR
- Electric Sunroof
- > Auto Headlamps
- > Rain Sensing Wipers
- > Dual Tone Roof

- Electronic Parking Brake with Autohold (LR Only)
- Multi Drive Modes
 - (City/Sport/Eco) (LR Only)
- > Hill Descent Control (LR Only)
- > All 4 Disc Brakes (LR Only)
- > Hill Hold Control (LR Only)
- > R16 Hyperstyle Steel Wheel (LR Only)
- > Option of 7.2 kW AC Fast Charger (LR Only)

empowered and empowered LR

- in addition to adventure and adventure LR
- Smart Charging Indicator
- > 26.03 cm HD Infotainment by HARMAN
- > 17.78 cm Instrument Cluster
- > Rear Wiper and Auto Defogger
- > Electric ORVM with Auto Fold
- > Auto Dimming IRVM
- Auto Headlamps
- Rain Sensing Wipers
- Roof Rails
- Front Armrest (LR Only)
- > USB Type C Fast Charging Port
- Shark Fin Antenna
- R16 Diamond Cut Alloys
- > Air Purifier with AQI Display
- ➤ Wireless Android Auto[™] and Apple CarPlay[™]
- > Rear Armrest
- > SOS Calling Function###
- Leatherette Wrapped Steering Wheel
- > 26.03 cm Digital Cockpit (LR Only)

empowered s & empowered s LR

- in addition to empowered & empowered LR
- Voice Assisted Electric Sunroof
- Mood Lights

empowered + and empowered + LR

- in addition to empowered & empowered LR
- > 360° Surround View Camera System
- > Blind Spot View Monitor
- > Arcade.ev App Suite~
- Leatherette Seats
- Front Ventilated Seats
- > Wireless Smartphone Charger
- > 26.03 cm Digital Cockpit
- > Navigation in Cockpit Driver View Maps
- Multiple Voice Assistants ("Hey Tata", Alexa, Siri, Google Assistant)

empowered +s and empowered +s LR

- in addition to empowered+ & empowered+ LR
- Voice Assisted Electric Sunroof
- Mood Lights
- Frunk¹

Images and illustrations are indicative and for information purpose only. All features/specifications are not available in all variants and may vary for different variants. Features/specifications are subject to change without prior information. Please consult an authorized Tata Motors dealer for the latest information on features/specifications before deciding to place an order. Colours may not match actual colours due to printing limitations. All features/specifications are subject to change without prior information. Please consult an authorized Tata Motors dealer for the latest information on features/specifications before deciding to place an order. Colours may not match actual colours due to printing limitations. All features/specifications including driving pattern, etc. "Estimated real world range as per Internal reference. #Customers will be able to utilize ZConnect services for one year from the date of activation. Post completion of one year, customers can subscribe ZConnect by paying subscription fees. "Smart watch is not part of vehicle accessories.